castle peak

Castle Peak Holdings Public Co.,Ltd.

 Annual Report 2017

 รายงานประจำปี 2560

# Contents

	PAGE
MESSAGE FROM THE BOARD OF DIRECTOR	1
AUDIT COMMITTEE'S REPORT	2
REPORT OF THE BOARD OF DIRECTORS' RESPONSIBILITY FOR FINANCIAL REPORTS	3
GENERAL INFORMATION	4
CORPORATE BUSINESS POLICY AND BUSINESS OVERVIEW	5
CORPORATE BUSINESS NATURE	6
INVESTMENT	7
RISK FACTORS	8
SHAREHOLDERS	9
MANAGEMENT STRUCTURE	10
MANAGEMENT PROFILE	15
GOOD CORPORATE GOVERNANCE	19
MANAGEMENT DISCUSSION AND ANALYSIS: MD&A	25
CORPORATE SOCIAL RESPONSIBILITIES (CSR)	32
INTERNAL CONTROL AND RISK MANAGEMENT	34
RELATED TRANSACTION	34
INDEPENDENT AUDITOR'S REPORT	35
STATEMENTS OF FINANCIAL POSITION	38
STATEMENTS OF COMPREHENSIVE INCOME	40
STATEMENTS OF CHANGES IN EQUITY	41
STATEMENTS OF CASH FLOWS	43
NOTES TO FINANCIAL STATEMENTS	45

#### PAGE

## MESSAGE FROM THE BOARD OF DIRECTOR

In 2017, Castle Peak Holding Co., Ltd, in garment sector, aims to be a high quality outerwear manufacturer and exporter by emphasizing on excellent customer services and high-technological machinery. Total sales were 1,117,248,825.04 Baht, compared to 1,160,482,069.96 Baht of sales in year 2016. It decreased 43,233,244.92 Baht or 3.73 percent from Thai Baht appreciation against US dollar. Cost of goods sold of the company increased from the increase of a minimum wage and the cost of recruiting and hiring foreign workers. Therefore, the company has to improve the skills of sewers continuously. Moreover, The company's strategy is innovative by using high-technology machines in order to add value to products.

In real estate sector, the company aims to be a real estate developer who develops affordable, high quality horizontal housing projects in good locations and environments. There are three on-going projects which are Siwarat 9, Siwarat 10 and Siwarat 11. In 2017, total sales in real estate business in 2017 was 72,853,834 Baht, compared to total sales in 2016 amounted 106,868,500 Baht. It went down 34,014,666 Baht or 31.83%, affected by low purchasing power, strict in housing loans from financial institutions.

Finally, on behalf of Castle Peak Holding Co., Ltd, I highly appreciated all business partners and shareholders for the cooperation in the business. Moreover, I would like to thank to the Board of Directors and all employees for dedication and hard-working. The company will operate successfully in the long run.

264.60

Mr.Boonchoo Pongchaloem Chairman of the Board of Director

## Audit Committee's Report

The Audit Committee was appointed by the Board of Directors of Castle Peak Holdings Public Company Limited. The Audit Committee consists of 3 Independent Directors, namely Ms. Napaporn Tanawatyanyong, Ms. Kanyapat Peerawatsakoonpong and Mr. Somchai Ongwararak, replace Mr.Monthachai Sooksai, who resigned on 21 Feb 2017 due to his personal business. Ms. Napaporn Tanawatyanyong chaired the Audit Committee and Ms. Porntip Sripitaksakul, Head of the Internal Audit Division acted as the Committee's secretary. All members of the Audit Committee possess complete qualifications of Independent Directors and Audit Committee members as comply with the regulations of Securities and Exchange Commission Thailand and The Stock Exchange of Thailand.

During the year 2017, the Audit Committee performed its duties and responsibilities independently as assigned by the Board of Directors, and defined in the "Audit Committee Charter". The Audit Committee conducted 4 official meetings, which all three members attended in the Meeting No. 2/2017, 3/2017 and 4/2017. In Meeting No.1/2017, there were two members and one vacancy. The Audit Committee meetings involved the management representatives of the Company and its subsidiaries, the external auditor, and the internal auditor to present information and exchange views on recommendations for performance improvement

The Audit Committee's main accomplishments in 2017 were as follows:

**Review of the financial report.** The Audit Committee reviewed significant information in the quarterly and annual financial statements for 2017 of Castle Peak Holdings Public Company Limited and its subsidiaries. The Audit Committee reviewed the accuracy, completeness, and reliability, including the sufficient disclosure of the financial statements by questioning and listening to the explanations of the management and recommendations from the external auditor. The Audit Committee has agreed to the external auditor's opinion that the Company financial statements were prepared correctly in accordance with generally accepted accounting principles.

Review of the internal control systems and internal audit report. The Audit Committee has reviewed the overall internal control systems and the audit reports quarterly, and considered that the Company has installed adequate and appropriate internal control systems for the Company's operations, and has not found any significant deficiency impacting the Company's financial statements. The Internal Audit Division has performed its duty independently and effectively.

Review of the related transactions or the transactions that might cause conflicts of interest. The Audit Committee has reviewed those transactions from management's quarterly reports and considered that all related transactions were normal business transactions, and were conducted properly in compliance with relevant rules and regulations. There was correct and adequate disclosure of such information.

Review of the Company's compliance with the SEC law and other related laws and regulations. The Audit Committee has not found any significant issue involving violation of laws and regulations.

**Consideration and selection of the auditors.** The Audit Committee has selected and proposed to the Board of Directors to seek approval from the Annual General Shareholders' Meeting to appoint Mr. Jedsada Hungsaphruk (CPA Registration No. 3759) Ms. Kannika Wipanurat (CPA Registration No. 7305) or Mr. Jirote Sirirorote (CPA Registration No. 5113) of Karin Audit Co., Ltd. as the company's auditors for 2018.

On behalf of the Audit Committee

Ms. Napaporn Tanawatyanyong Chairman of the Audit Committee

## REPORT OF THE BOARD OF DIRECTORS' RESPONSIBILITY FOR FINANCIAL REPORTS

The company financial statement of Castle Peak Holdings Public Co., Ltd., and subsidiaries have been prepared in conformity with the requirements of the Public Company-Act B.E.2535, the Securities and Exchange Act B.E.2535, the Announcement of The Department of Commercial Registration dated September 14, 2001 issued in accordance with Section II, Paragraph 3 of the Accounting Act B.E.2543, and the accounting statement presented by the Federation of Accounting Professions.

The Board of Directors is responsible for the financial statements including financial information in the Annual Report. The Financial Statements have been prepared in accordance with generally accepted accounting principles, with appropriate accounting policies applied on a conservative and consistent basis. Where judgment and estimates were required, these were made with careful and reasonable consideration, and adequate disclosures have been made in the notes to the financial statements, as well as being transparent and useful to all shareholders and investors. Except the financial statements of an associate which have been reviewed by other auditors and followed the accounting standard in its own country.

The Board has also adopted and maintained an appropriate and effective risk management, internal control, so that the company can be reasonably assured that the financial records are accurate, complete and adequate to protect the company assets. These controls also serve as preventive measures against any significant operational risk.

The Board of Directors has appointed an Audit Committee entirely comprising independent directors responsible for the quality of company financial reporting and internal control system. The opinion of the Audit Committee with regard to these matters appears in the Report of the Audit Committee in this Annual Report.

The Board is confident that the company has maintained an effective internal control system at an adequate and appropriate level of protection, which can assure the credibility of company and Consolidated Financial Statements as of December 31, 2017.

zbhbo

(Mr.Boonchoo Pongchaloem) Chairman

# General Information

Castle Peak Holdings Public Co., Ltd.

Public Company Registration No.0107537001056

	Old No. 352
Head Office :	CPH Tower, 899 Petchkasam Road,
	Bangkae Sub-district, Bangkae District,Bangkok 10160.
	Telephone: 02-4550300 Fax: 02-4550358-9
E-mail Address :	cph@castlepeak.co.th
Website	www.castlepeak.co.th
Factory	697, Petchkasam Road, Bangkae Sub-district, Bangkae District,
	Bangkok 10160
Nature of business :	Garment Manufacturing and Property Development
Issued shares :	40,000,000 ordinary shares, Baht 10.00 Per share
Registrar :	Thailand Securities Depository Co., Ltd.
	93 Ratchadaphisek Road, Dindaeng, Dindaeng, Bangkok, 10400
Tel :	02-009-9000 Fax: 02-009-9991
Auditor :	Mr.Jadesada Hungsapruek
	Karin Audit Company Limited
	138 , 6 Fl., Room B1, Boonmitr Building,
	Silom Road, Bangrak, Bangkok 10500
	Tel: 02-6342484-6 Fax: 02-6342668
Consultant of law :	Mr.Atiskit Jedsadayanmeta
	Atiskit Lawyer

4

## Corporate Business Policy and Business Overview.

## • Vision

## Garment business

To be a high quality outerwear manufacturer and exporter by emphasizing on excellent customer services and high-technological machinery.

Real estate business

To be a real estate developer who develops affordable, high quality horizontal housing projects in good locations and environments.

• Significant changes and developments

Castle Peak Holding co., Ltd initially set up as a Castle Peak partnership, operated in September 1976. The purpose of the business is to produce garments for export overseas. Later on, the company grew bigger and established C.P.G. garment Limited. The main products of the company are jackets, coats, trousers and sportswear using textile fabrics as the raw materials. Products are manufactured under the customers' brand names and the major export markets are United States and the European Union.

Afterward in 1994, the company diversified the core business into the real estate development business. Products are twin houses, town houses, detached houses and commercial buildings. Up until now, seven projects have been completed with the value of 3,733 million Baht and three projects are now under construction with the value of 1,403 million Baht

• Shareholding structure for companies under Castle Peak Holding Group

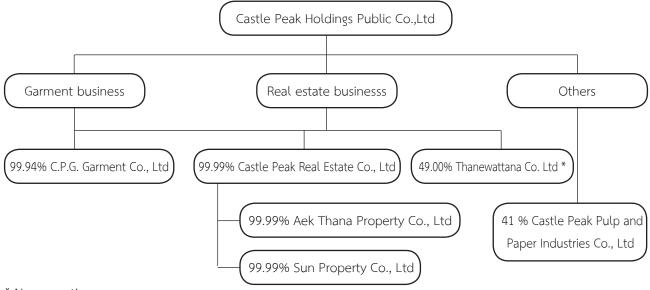
There are two core businesses under Castle Peak Holding group.

Garment business is operated by Castle Peak Holdings Public Company Limited and C.P.G. Garment

## Co., Ltd

Real estate business is operated by Castle Peak Holdings Public Company Limited, Castle Peak Real Estate Co., Ltd , Aek Thana Property Co., Ltd and Sun Property Co., Ltd.

Shareholding structure and delegation of operational duties among companies within the group



\* No operation

1.4 Relationships with major shareholder's business groups

- none

5

# Corporate Business Nature

There are two core businesses under Castle Peak Holding group

- 1. Garment business
- 2. Real estate business.

For 2017, total sales of the company can be classified into garment business and real estate business at the ratio of 93.88 and 6.12 respectively.

Revenue structure

Garment business

Operating by	%	20	17	20	16	20	15
	Shareholder	Income	%	Income	%	Income	%
Castle Peak Holdings Public Company Limited	100.00	731.77	61.49	686.12	54.14	711.08	53.02
C.P.G. Garment Co., Ltd	99.94	385.48	32.39	474.36	37.43	465.95	34.74
		<u>1,117.25</u>	93.88	1,160.48	91.57	<u>1,177.03</u>	87.77

## Real estate business

Operating by	%	2017		2016		2015	
Operating by	Shareholder	Income	%	Income	%	Income	%
Castle Peak Holdings Public Company Limited	100.00	48.96	4.11	46.77	3.69	57.21	4.27
Castle Peak Real Estate Co., Ltd	99.99	13.04	1.10	19.75	1.56	49.76	3.71
Aek Thana Property Co., Ltd *indirect	99.98	10.85	0.91	40.35	3.18	57.06	4.25
* Owned by Castle Peak Real Estate		72.85	6.12	106.87	8.43	164.03	12.23
Co., Ltd		1,190.10	100	1,267.35	100	<u>1,341.06</u>	100

# Investment

Castle Peak Holdings Public Co., Ltd. invested in Companies at 10 percent or more of the issued shares as of December 31, 2017.

					Nature of
Companies	Registered office	Regis	tered Capital	% Shareholding	Business
C.P.G.Garment Co., Ltd.	899 Petchkasem Road, Bangkae	Baht	46,200,000.00	99.94	Garment
	Sub-district,Bangkae district,				Manufacturing
	Bangkok, 10160				
Castle Peak Real Estate	899 Petchkasem Road, Bangkae	Baht	200,000,000.00	99.99	Real Estate
Co., Ltd.	Sub-district,Bangkae district,				Development
	Bangkok, 10160				
Castle Peak Pulp & Paper Co., Ltd.	899 Petchkasem Road, Bangkae	Baht	100,000,000.00	41.00	Pulp and Paper
	Sub-district,Bangkae district,				
	Bangkok, 10160				
Thaneewatana Co., Ltd. *	1174/4 Phahon Yothin Rd.,	Baht	3,750,000.00	49.00	Real Estate
	Chatuchak, Bangkok				Development
	Tel: 02-9129455				
	Fax: 02-5869189				

\* Pending operation

Castle Peak Real Estate Co., Ltd.(subsidiary) invested in Companies as of December 31, 2017.

					Nature of
Companies	Registered office	Regis	tered Capital	% Shareholding	Business
Aek Thana Property Co., Ltd.	899 Petchkasem Road, Bangkae	Baht	30,000,000.00	99.99	Real Estate
	Sub-district,Bangkae district,				Development
	Bangkok, 10160				
Sun Property Co., Ltd.	899 Petchkasem Road, Bangkae	Baht	3,750,000.00	99.99	Real Estate
	Sub-district,Bangkae district,				Development
	Bangkok, 10160				

## **Risk Factors**

#### Garment business

• Order cancellation by customers. Since the company manufactures products such as jacket, coat, pants and sportswear under the customers' trademarks and designs with the agreement to deliver products on time. If the company fails to meet those requirements, there is a chance of order cancellation. In case that case, goods cannot be sold to the other buyers because they are copyrighted products. In case of missing the confirmed shipment date, it is better to transport by air than the whole order cancellation.

• Exchange rate fluctuation: 95 % of the company's finished goods is exported in US dollar currency and 86 % of imported materials is also in US dollar. Export to import ratio is 100 per 50. So the exchange rate fluctuation between the U.S. dollar and Baht is necessarily to mange since the appreciation of the baht has a significant impact on the profits of the company.

• Increase of labor costs. On 1 January 2017, the minimum wage in Bangkok and suburban was adjusted from 300 baht per day to 310 baht per day. As a result, the cost of production increases because garment business is in the labor-intensive industry. The company has to focus on the skill training in order to increase productivity.

#### Real Estate Development Business

• Economic sluggish from the previous year causes the house buyers carefully make buying decision. Moreover, some buyers do not qualify for a loan from a financial institution which directly affects the company's sales.

• Liquidity risk. If the business operating in the sales section does not meet the set goals, this might cause the company to face difficulties in raising sufficient and timely funds.

## Shareholders

## Castle Peak Holding Co., Ltd

The first 10 major shareholders of Castle Peak Holdings Public Co., Ltd., as of December 29, 2017.

	No. of shares	% of shareholding
Mr.Boonchoo Pongchaloem	11,880,048	29.700
Thailand Securities Depository Co., Ltd	11,838,068	29.595
Ms.Vanee Tempitayakom	3,400,000	8.500
Ms.Kankorn Jirayucharoensook	1,972,000	4.930
Ms.Vinida Kulsomphob	1,650,000	4.125
Mr.Pongchai Pongchaloem	1,600,000	4.000
Mr.Udomsak Chotivichit	1,453,400	3.634
Ms.Benjaporn Limcharoenngern	1,400,000	3.500
Ms.Patchamon Jirayucharoensook	1,251,563	3.128
Mr.Pusak Pongchaloem	1,250,000	3.125

Mr.Boonchoo Pongchaloem and his family hold the total 19,736,504 shares, to be 49.34 % of total issued shares.

## C.P.G. Garment Co., Ltd

C.P.G. Garment Co., Ltd operates the same business as Castle Peak Holdings Public Co., Ltd . The registered capital is 46,200,000 Baht and fully-paid registered capital is 46,200,000 Baht. The issued shares are 9,240 ordinary shares, 5,000 Baht Per share.

	No. of shares	% of shareholding
Castle Peak Holdings Public Co., Ltd	9,234	99.94
Mr.Boonchoo Pongchaloem	3	0.03
Mr.Puthep Pongchaloem	3	0.03

## **Dividend Payment Policy**

The company's dividend payment policy is 30 % of net profit. However, the final decision would be based on the sufficiency of operating cash flow, investment plan and other laws

## Management Structure

## The Board of Directors

Castle Peak Holding Co., Ltd

Name	Position	Position	Attendant
Mr.Boonchoo Pongchaloem	Chairman	21	16
Mr.Pumit Pongchaloem	Vice-Chairman	21	21
Mr.Liu Chor Ting	Director	21	21
Mr.Wu Man Fun	Director	21	21
Ms.Pilin Janyaniwat	Director	21	21
Ms.Napaporn Tanawatyanyong	Independent Director	21	18
Ms.Kanyapat Peerawatsakoonpong	Independent Director	21	18
Mr. Somchai Ongwararak*	Independent Director	16	14

\* Mr. Somchai Ongwararak was appointed to be an Independent Director and Audit Committee in AGM 2017, effective on May 1, 2017.

The Audit Committee, by name:

- 1. Ms. Napaporn Tanawatyanyong Chairman of the Audit Committee
- 2. Mr. Somchai Ongwararak Auditing Director

3. Ms.Kanyapat Peerawatsakoonpong Auditing Director

Ms. Napaporn Tanawatyanyong has adequate expertise and experience to audit creditability of the financial reports.

C.P.G. Garment Co., Ltd

The Board of Directors of C.P.G. Garment Co., Ltd, the subsidiaries which operate in the same business sector as Castle Peak Holding Public Co.

Name	Position	Position	Attendant
1. Mr.Boonchoo Pongchaloem	Chairman	5	5
2. Mr.Puthep Pongchaloem	Vice-Chairman	5	5
3. Mr.Pumit Pongchaloem	Director	5	5

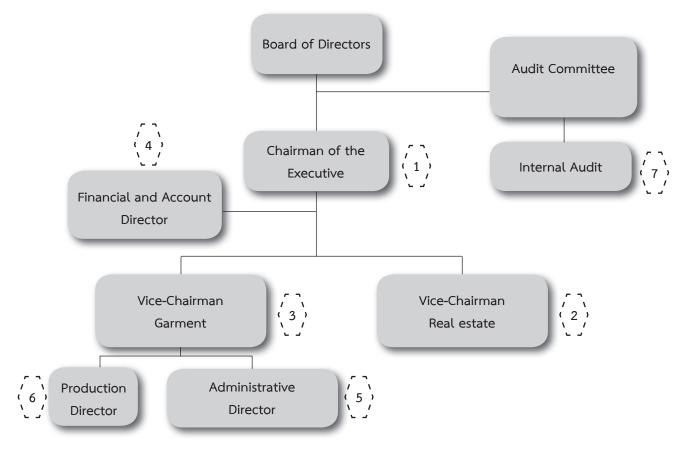
## Executive Committee

The Executive Committee of Castle Peak Holding Public Co., Ltd. has 7 people on December 31 2017, by name:

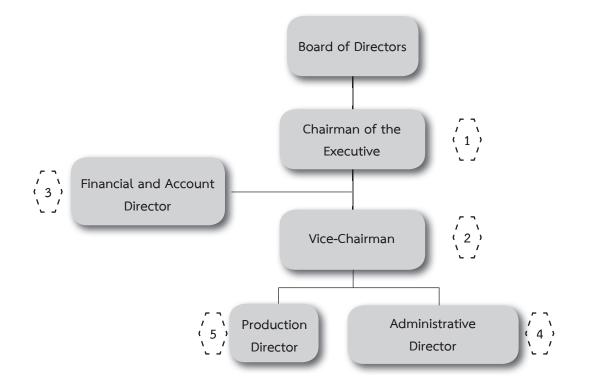
1. Mr.Boonchoo Pongchaloem	Chairman of the Executive Committee
2. Mr. Pumit Pongchaloem	Vice-Chairman of the Executive Committee
3. Mr. Liu Chor Ting	Vice-Chairman of the Executive Committee
4. Ms.Vinida Kulsompub	Financial and Accounting Director
5. Mr. Puthep Pongchaloem	Administrative Director
6. Mr.Wu Man Fan	Production Director
7. Ms.Porntip Sripitucksakul	Internal Audit Manager
The Executive Committee of C.P.G.Garm	ent Co., Ltd. has 5 people on December 31 2017, by name:
1. Mr.Boonchoo Pongchaloem	Chairman of the Executive Committee
2. Mr.Liu Chor Ting	Vice-Chairman of the Executive Committee

- 3. Ms.Vinida Kulsompub Financial and Accounting Director
- 4. Mr. Puthep Pongchaloem Administra
- 5. Ms.Pilin Janyaniwat
- Administrative Director Production Director

Organizational charts of Castle Peak Holding Public Co., Ltd.



Organizational charts of C.P.G. Garment Co., Ltd



Secretary of the Company: Ms.Onticha Pongchaloem

## Monetary Remuneration

(a) Remuneration received by company directors from January to December 2017

	Board of Directors' Meeting Fees	Audit Committee's Meeting Fees	Total (Baht)
Mr.Boonchoo Pongchaloem	-	-	-
Mr.Liu Chor Ting	-	-	-
Mr. Pumit Pongchaloem	-	-	-
Mr.Wu Man Fun	-	-	-
Ms.Pilin Janyaniwat	-	-	-
Ms. Napaporn Tanawatyanyong	120,000.00	40,000.00	160,000.00
Ms.Kanyapat Peerawatsakoonpong	120,000.00	20,000.00	140,000.00
Mr. Somchai Ongwararak	80,000.00	15,000.00	95,000.00
Mr. Monthachai Sooksai	20,000.00		-
	340,000.00	75,000.00	415,000.00

Remuneration for directors of subsidiaries: None

(b) Remuneration for executive directors and executives in 2017:

- The 6 persons of the Garments Business Group received, as salaries and bonuses 9,637,245 Baht.
- The 4 persons of the Real Estate Development Business Group received, as salaries and bonuses 3,256,850 Baht.

Other forms of remuneration: None

## Employees

• Number of Employees

	2017	2016	2015
Garment Business	2,219	2,052	2,110
Real Estate Business	41	40	48
Total	2,260	2,092	2,158

• Remunerations and types of remunerations to employees in 2017

- Garment business 412,843,684 Baht
- Real Estate Development business 6,049,908 Baht
- Types of remunerations to employees are salary, wages, bonuses, prizes and food.
- Employee development's policy

Garment industry is a labor incentive industry. As a result, the company provides regular trainings to employees in the factories to be more efficiency

# Management Profile

Management Profile

# Mr.Boonchoo Pongchaloem

Age: 82

- Authorized Director

## Education: Bachelor Degree - Mathematics Jinan University of China

Position	Chairman/Chairman of the Executive Committee	Castle Peak Holdings Public Co., Ltd.
	Chairman/Chairman of the Executive Committee	CPG Garment Co., Ltd.
	Chairman/Chairman of the Executive Committee	Castle Peak Real Estate Co., Ltd.
	Chairman/Chairman of the Executive Committee	Aek Thana Property Co., Ltd.
	Executive Committee	Sun Property Co., Ltd.
	Director	Castle Peak Pulp & Paper Co., Ltd.
	Director	Thaneewatana Co., Ltd.
Shareholdings:	as of December 31, 2017 hold 11,880,048 shares 29.70%	

Change number of shares in year 2017 -No-

## Mr.Pumit Pongchaloem

Age: 42

- Authorized Director

Relation:	Mr.Boonchoo's son		
Education:	Bsc. Construction Management – Leeds Metropolitan University		
Position	Director / Vice Chairman	Castle Peak Holdings Public Co., Ltd.	
	Director	CPG Garment Co., Ltd.	
	Director / Vice Chairman	Castle Peak Real Estate Co., Ltd.	
	Director/Executive Committee	Aek Thana Property Co., Ltd.	
	Executive Committee	Sun Property Co., Ltd.	
	Director	Thaneewatana Co., Ltd.	
Shareholdings:	as of December 31, 2017 hold 666 shares 0.00%		

Change number of shares in year 2017 -No-

15

## Mr. Liu Chor Ting

Age: 60 - Authorized Director Education: Bachelor Degree - Social Science Chu Hoi College, Hongkong DAP - IOD Position: Director / Vice Chairman Castle Peak Holdings Public Co., Ltd. Vice Chairman CPG Garment Co., Ltd. Shareholdings: as of December 31, 2017 - No -Change number of shares in year 2017 -No-

## Ms.Vinida Kulsomphob

Age: 42			
Education:	Bachelor's Degree – Statistical Accounting Chulalongkorn University		
Position:	Financial and Accounting Director	Castle Peak Holdings Public Co., Ltd.	
	Financial and Accounting Director	CPG Garment Co., Ltd.	
	Financial and Accounting Director	Castle Peak Real Estate Co., Ltd.	
	Financial and Accounting Director	Aek Thana Property Co., Ltd.	
	Financial and Accounting Director	Sun Property Co., Ltd.	
Shareholdings:	as of December 31, 2017 hold 1,659,900 shares 4.15	5 %	
Change number of shares in year 2017 -No-			

## Mr.Wu Man Fun

Age: 65		
Education:	High School - Macau DAP - IOD	
Position:	Director / Production Director	Castle Peak Holdings Public Co., Ltd.
Shareholdings:	as of December 31, 2017 - No -	
Change number o	of shares in year 2017 -No-	

## Ms.Pilin Janyaniwat

Age: 55		
Education:	High School DAP - IOD	
Position:	Director	Castle Peak Holdings Public Co., Ltd.
	Production Director	CPG Garment Co., Ltd.
Shareholdings:	as of December 31, 2017 hold 66 shares 0.00%	
Change number	of shares in year 2017 -No-	

## Ms.Napaporn Tanawatyanyong

Age: 51		
Education:	MBA Marketing, Leeds University UK	
	B.A.Accounting, Bangkok University	
Position:	Independent Director/Chairman Audit Committee	Castle Peak Holdings Public Co., Ltd.
	Director	RSM Advisory ( Thailand ) Ltd
Shareholdings:	as of December 31, 2017 - No -	
Change number	of shares in year 2017 -No-	

## Ms. Monthachai Sooksai

Age: 63		
Education:	MBA Chulalongkorn University	
	Bachelor of Economics, Kasetsart university	
Position:	Independent Director / Audit Committee	Castle Peak Holdings Public Co., Ltd.
Shareholdings:	as of December 31, 2017 - No -	
Change number	of shares in year 2017 -No-	
*Resigned on 21	February 2017	

## Ms.Kanyapat Peerawatsakoonpong

Age: 29		
Education:	BA- Management Bangkokthonburi University	
	BA-Marketing Rajamangala University of Technology F	Rattanakosin
Position:	Independent Director / Audit Committee	Castle Peak Holdings Public Co., Ltd.
Shareholdings:	as of December 31, 2017 - No -	
Change number	of shares in year 2017 -No-	

## Mr. Somchai Ongwalaruk

Age: 80		
Education:	Bachelor Degree - Mathematics Jinan University of	China
Position:	Independent Director / Audit Committee	Castle Peak Holdings Public Co., Ltd.
Shareholdings:	as of December 31, 2017 hold 131 shares 0.00%	
Change number of shares in year 2017 -No-		
*Start on 1 May 2017		

17

## Mr.Puthep Pongchaloem

 Age: 47

 Relation: Mr.Boonchoo's son

 Education:
 BA, Coventry DAP - IOD

 Position:
 General administrative Director
 Castle Peak Holdings Public Co., Ltd.

 Director / General administrative Director
 CPG Garment Co., Ltd.

 Director
 Castle Peak Real Estate Co., Ltd.

 Director
 Castle Peak Real Estate Co., Ltd.

 Director
 Aek Thana Property Co., Ltd.

 Shareholdings:
 as of December 31, 2017 hold 66 shares 0.00%

 Change number of shares in year 2017
 -No 

## Ms.Porntip Sirpitucksakul

Age: 57			
Education:	Master Degree – Accountancy Chulalongkorn Univer	sity	
Position:	Internal Audit Manager	Castle Peak Holdings Public Co., Ltd.	
Shareholdings:	as of December 31, 2017 hold 100 shares 0.00%		
Change number	Change number of shares in year 2017 -No-		

## Good Corporate Governance

#### Good Corporate Governance

The Board of Directors recognizes the importance of good corporate governance as a major factor in enhancing the efficiency of the organization. The company therefore conducts its business in line with the principle of good corporate governance, to generate trust in investors and stakeholders, which form a basis for sustainable growth.

The Board of Directors adapts of the Stock Exchange of Thailand's principles of good corporate governance for listed company in so far as they are sufficient, prudent, and suitable or fit to the business environment.

### 1. Shareholder rights

The company held its Annual Ordinary Shareholders' Meeting on 28<sup>th</sup> April 2017. The Company prepares a notice to call the shareholders' meeting complete with an agenda with each item complemented by an opinion of the Board of Directors. The notice and agenda are distributed together with the annual report (CD-ROM) and proxy form with relevant details, at least 7 days in advance of the meeting. The Company publicizes the notice to call shareholders' meeting in Thai daily newspapers for three consecutive days prior to the meeting.

Annual General Meeting 2017 was attended by 34 shareholders and proxies holding 28,356,963 shares or 70.89%. At the shareholder's meeting, Board of Directors was present and acted as chairman. Other directors participating in the meeting included Managing Director, Members of Executive Committee, and the Chairman of the Audit Committee as well as other Board members, who were present to jointly answer shareholders' inquiries and provided further clarifications. The external auditor and management also attended the shareholders' meeting. The board of directors reported the previous performance and satisfactorily answered all inquiries from shareholders and also considered the shareholder's suggestion and comment. Before commencing the meeting Corporate Secretary explained the method of vote. The resolution of the meeting was recorded in the minutes.

The Company concerns about the convenience of all shareholders, including institutional investors and shareholders in order to attend the shareholders' meeting. Therefore, the meeting is held in the place where is adequate transportation provided.

#### 2. Equitable Treatment of Shareholders

Following the Board of Directors' resolution to call each shareholder's meeting, the Company announces the meeting schedule along with the agenda through the SET's communication channels. The Company prepares a notice to call the shareholders' meeting complete with an agenda with each item complemented by an opinion of the Board of Directors. The notice and agenda are distributed together with the annual report and proxy form with relevant details, at least 7 days in advance of the meeting. The Company provided the names and relevant personal records of directors to be retired by rotation and who are proposed to be re-appointed for another term in the annual report which is submitted to the shareholders prior to the meeting. The Company publicizes the notice to call shareholders' meeting in Thai daily newspapers for three consecutive days prior to the meeting.

In the meeting, the company facilitated shareholders who attend the meeting in person, or those are proxy holders. The Meeting proceeded in accordance with the scheduled agenda without adding further agenda items. Voting ballots were used at the meeting, and the results of the voting on each agenda item were announced at the meeting.

The Board of Directors recognizes the importance of conflicts of interest, connected transactions, or related party transactions and has proceeded in accordance with the principle of good corporate governance. In the event that company has to scrutinize matters where there exists or potentially exists conflicts of interest, connected transactions, or related party transactions, directors who are related persons must not participate in the scrutiny and approval of such transaction.

#### 3. Rights of Stakeholders

Much consideration is given to the interests of each of various groups of stakeholders in the Company. As it is understood that the participation of stakeholders can have a positive effect on the Company on an on-going basis, considerable effort is made to safeguard the interests of each group.

**Shareholders:** The Company aims to represent the best interests of shareholders by concentrating on long-term growth and value. The Company undertakes to provide decent and continuous returns to shareholders while being transparent and accurate in its disclosure of information.

**Customers:** The Company shall strive to achieve high customer satisfaction and promote relations based on mutual interest by developing value-added products and service. The Company also put in every effort in both technology and R&D to differentiate our product and service from our competitors, providing all customers' need and punctuality.

**Employees:** The employees are the main important core of the company in propelling the future of the company. The Company provides equitable employment conditions and maintains a safe and conducive working environment.

**Suppliers:** Company complies with the terms and conditions of trade. All parties have good relationships. The criteria for selecting partners is the quality of the product, expertise and experience, reputation and fair prices.

**Creditors :** Company is committed to conducting business with the principles and discipline in order to build trust with creditors. The company will adhere to the contract and its terms such as on-time payment of loans , interest and collateral. If any case cannot abide by the agreement , company will inform in advance to find solutions.

**Competitors:** The Company advocates and supports free trade and conducts its business within the rules of competition on the basis of fairness, ethics, and conformity with legal and regulatory requirements.

**Communities and Environment:** The Company places a high priority on its social responsibilities especially to the environment and local communities. It meets these responsibilities by thoroughly implementing effective environmental protection and safety systems helping to reduce air pollution around the communities.

## Sustainable resources

Company supports the energy saving and reuse or recycle of office equipments such as double-sided paper, turning off lights during breaks and using stairs instead of elevators.

### The intellectual property or copyright.

Company has a policy of operating on non-infringement of intellectual property or copyright, especially, when company manufactures brand names products. This rule is strictly inhibited in order to gain trust from customers.

#### 4. Disclosure and Transparency

As endorsed by the Board of Directors, disclosing information adequately to stakeholders and maintaining transparency and integrity in the company's operation are integral to the Company's corporate governance policy. In compliance with the SET's regulations, the Company discloses its corporate governance report in the annual report and the annual statement (Form 56-1) through SET channels.

The Board of Directors responsibility of correctness and completeness of financial report by issuing The Report of The Board of Directors' responsibilities for financial statements and Audit Committee's Report have disclosed in annual report.

In addition, the Company has disclosed the duties of the Board of Directors and committees, including the number of meetings attended by each director, and have also disclosed the remuneration policy, type and details with respect to directors and management. In 2017, the shareholders approved remuneration for the Board of Directors and the Audit Committee in the shareholders' meeting. Approval of remuneration to audit committees was a monthly allowance 10,000 per person and the Chairman of the Audit Committee 10,000 Baht 5,000 Baht for each meeting. The total remuneration for high level management and executives of the company in the form of salary and agreed benefits are listed in the annual report and the annual statement (Form 56-1).

Institution and individual investors, analysts and concerned government agencies can communicate directly with the company at E-Mail Address: cph@castlepeak.co.th or the company's website www.castlepeak.co.th

### 5. Responsibilities of the Board

### Board structure

In 2017, the Board of Directors comprises 8 directors. 5 Management directors, 3 independent directors (Among them, all are appointed as Audit Committee Members). The Board of Directors appoints members of the Audit Committee whose qualifications comply with the SET rules which defines that the Audit Committee shall consist of at least 3 independent directors, and at least one of them must have knowledge and experience in accounting and finance.

The Company's directors may hold the position for 3 years accordance to company regulations and may be voted back when the term expires.

The Board of Directors has set up committees to strengthen good corporate governance and support its administration and any legal issues involved within the company.

#### Subcommittees

Corporate management consists of three committees, namely the Board of Directors, the Audit Committee, and the Executive Committee.

- 1. The Board of Directors' scope of authority and duties comprises:
  - Performance of its duties according to law, the objectives and regulations of the company, and resolutions of shareholders' meetings.
  - Compliance with the directives and rules of supervisory and controlling bodies.
  - Protection of the interests of shareholders. Every shareholder is to be treated equally in receiving accurate information and news about the Company.
  - Determining policies and operational plans, and supervising and controlling all managers to ensure their efficient implementation of the said policies and plans.
  - Approval of transactions to buy or sell an asset, to incur a debt, or undertake an obligation valued at 50 million baht or more.
- 2. The Audit Committee's scope of authority and duties comprises:
  - Ensuring that the Company's financial reports are accurate, complete, and credible.
  - Ensuring that the company implements and appropriate and efficient internal monitoring system.
  - Considering and proposing an independent auditor for the Company.
  - Ensuring the Company's compliance with all relevant laws and regulations.
  - Ensuring that conflicts of interest do not occur.
  - Producing a management report from the Audit Committee, to be published in the Company's annual report.
  - Performance of any other duties assigned to it by the Board of Directors.

3. The Executive Committee's scope of authority and duties comprises:

- Acceptance of the policies and operational plans of the Board of Directors.
- Ensuring that the Company's operations are implemented efficiently in order to achieve corporate objectives.
- Submitting reports, plans, and operational results to the Board of Directors.
- Approval of transactions to buy or sell an asset, to incur a debt, or undertake an obligation valued at no more than 50 million baht. Transactions are authorized by CEO and management team.
- Performance of any other duties assigned to it by the Board of Directors.

## Selection of directors and executives

1 Independent director

Principles in the selection of independent directors which are proposed by the Board of Directors, and should be:

1. Knowledgeable, competent, and experience.

2. Capable of devoting time to the Company, attending meetings of the Board of Directors or Audit Committee, performing the duties assigned to him/her, and offering advice.

3. Free of court-ordered liens, bankruptcy proceedings, or any real or apparent incapacity.

4. Not subject to government prosecution, sentencing, or any criminal proceedings related to fraud or malfeasance.

5. Clear of all attributes, as set down by the Securities Exchange Commission and the Stock Exchange of Thailand, that would disqualify him/her from being an independent director.

2 Methods of Selecting Directors and Executives

## Method of Selecting Directors

Directors are selected according to the Public Company Act, except for article 70. Corporate regulations provide for the appointment of directors in a meeting of shareholders. Each shareholder has as many votes as he/she has shares. One shareholder must use all his/her votes for one or more nominees, and may not divide his/her votes in any way.

The number of directors from major shareholders each group: not specified.

The rights of minor shareholders to appoint directors: Every shareholder has one vote per share.

Method of Selecting Executives

Executives are considered on the basis of their knowledge, capabilities, and experience, together with the suitability of these for the duties and responsibilities in question.

## Supervision of operations of subsidiaries and associated companies.

1. Representatives are assigned to be directors and executives in subsidiaries and associates in accordance.

2. Defining the scope and authority of directors and executives to participate in important business decisions.

3. The financial statements, performance and related person are fully opened.

#### Monitoring the use of internal information

The Board of Directors, audit committees and management team, together with directors of the company and its subsidiary companies, must acknowledge and abide by the right of equal access principle to be informed about the company's news and information. They must strictly adhere to the regulations of the Stock Exchange of Thailand and the Office of the Securities and Exchange Commission and must not disclose the company's internal information for personal interest or gain, whether directly or indirectly.

Penalties include both those prescribed by the Office of the Securities and Exchange Commission and those stipulated by The Company's Board of Directors.

#### Purchase or sales of stock

The company instructs insiders to refrain from any purchase or sales transaction of company for the period of 1 month prior to the disclosure of financial statements to the public. Company directors and management members were required by the company to report their shareholding status. In case of any change to The Securities and Exchange Commission according to article 59 of The Securities and Exchange Act B.E. 2535. Moreover, Purchase or sales transaction of company shares is added to all board of director meeting.

#### Auditor's remuneration

## Audit fees

The company's auditor is Mr.Jadesada Hungsapruek and its subsidiaries' auditor is Ms. Nongluk Pattanabandit, Karin Audit. Audit fees for the quarter and year 2017 is total 2,130,000 Baht. Details are below

Company	Audit fees for Q 1, Q 2 and Q 3	Audit fees for the year	Total
Castle Peak Holdings Public Co.,Ltd (Consolidated)	270,000.00	170,000.00	440,000.00
Castle Peak Holdings Public Co.,Ltd	345,000.00	530,000.00	875,000.00
C.P.G. Garment Co., Ltd	201,000.00	300,000.00	501,000.00
Castle Peak Real Estate Co., Ltd	60,000.00	100,000.00	160,000.00
Aek Thana Property Co., Ltd	54,000.00	60,000.00	114,000.00
Sun Property Co., Ltd	30,000.00	10,000.00	40,000.00
Total audit fee			2,130,000.00

Other services – other related expenses are paid no more than 15,000 Baht for the quarterly audit and 40,000 Baht for yearly audit.

Management Discussion and Analysis: MD6A

Financial Overview

Unit : Baht

		Consolidated			Separated	
	2017	2016	2015	2017	2016	2015
Current Assets	897,609,053.02	831,590,601.48	992,234,240.83	610,376,160.77	575,441,499.69	709,947,077.23
Total Assets	1,472,357,627.93	1,335,134,328.67	1,511,213,798.93	1,260,697,656.57	1,177,754,222.77	1,350,429,934.23
Current Liabilities	555,403,551.32	486,509,740.78	566,170,629.59	487,625,238.54	475,492,983.69	517,941,713.63
Total Liabilities	677,002,916.33	567,583,252.71	652,748,299.85	555,559,159.67	503,353,972.64	559,439,166.02
Equity	795,354,711.60	767,551,075.96	858,465,499.08	705,138,496.90	674,400,250.13	790,990,768.21
Book Value	19.88	19.19	21.46	17.63	16.86	19.77
Sales	1,190,102,659.04	1,267,350,569.96	1,341,053,619.58	798,210,060.96	746,551,383.07	792,350,890.82
Total Revenues	1,209,647,900.82	1,294,256,065.53	1,379,152,794.40	814,440,145.34	789,388,640.60	829,126,545.59
Gross Profit	83,650,781.94	151,639,159.81	187,428,634.73	60,371,212.06	92,712,159.86	102,536,888.17
Operating Profit	(51,568,091.51)	27,733,477.79	78,678,126.00	(24,972,126.16)	47,951,842.73	48,910,280.18
Net Profit	(97,315,037.17)	(100,465,106.12)	50,473,300.32	(70,742,672.63)	(120,442,828.08)	25,808,714.22
Earnings per Share	(2.43)	(2.51)	1.26	(1.77)	(3.01)	0.65

## **Financial Ratios**

		Consolidated			Separated		
		2017	2016	2015	2017	2016	2015
Liquidity ratio							
- Current Ratio	(Times)	1.62	1.71	1.75	1.25	1.21	1.37
- Quick Ratio	(Times)	0.36	0.37	0.40	0.2	0.23	0.28
- Cash Flow from Operation Ratio	(Times)	(0.04)	0.03	0.00	0.1	0.01	0.07
- Account receivable Turnover Ratio	(Times)	7.18	8.02	7.52	9.88	7.06	6.31
- Average collection period	(Days)	51	45	48	37	51	58
- Inventory turnover ratio	(Times)	14.52	19.89	38.11	27.92	26.06	61.77
- Average sales period	(Days)	25	19	10	13	14	6
- Accounts payable turnover ratio	(Times)	23.5	19.27	17.27	23.28	18.17	18.86
- Payment period	(Days)	16	19	21	16	20	20
- Cash Cycle	(Days)	60	45	42	34	45	56
Profitability Ratio							
- Gross Profit Ratio	%	7.03	11.97	13.98	7.56	12.42	12.94
- Operating Profit Ratio	%	(4.33)	2.19	5.87	(3.13)	6.42	6.17
- Other Profit Ratio	%	1.62	2.08	2.76	1.99	5.43	4.44
- Cash to profitability Ratio	%	39.79	55.63	(2.72)	(193.94)	10.56	70.41
- Net Profit Ratio	%	(8.04)	(7.76)	3.66	(8.69)	(15.26)	3.11
- Return on Equity	%	(12.45)	(12.36)	5.93	(10.26)	(16.44)	3.35
Efficiency Ratio							
- Return on Assets	%	(6.93)	(7.06)	3.43	(5.8)	(9.53)	1.96
- Return on Fixed Assets	%	(15.32)	(18.90)	18.92	(16.74)	(40.69)	16.75
- Assets turnover	(Times)	0.86	0.91	0.94	0.67	0.62	0.63
Financial Ratio							
- Debt to Equity Ratio	(Times)	0.85	0.74	0.76	0.79	0.75	0.71
- Interest Coverage Ratio	(Times)	0.21	1.72	0.95	2.98	1.20	2.46
- Coverage ratio	(Times)	(1.54)	0.35	(0.03)	0.82	0.07	0.40

#### 1. Overview of the business and significant changes

Total sales in garment business in 2017 was 1,117,248,825.04 Baht, compared with total sales in garment business in 2016 amounted 1,160,482,069.96 Baht. It dropped 43,233,244.92 Baht or 3.73% from Thai Baht appreciation. The cost of goods sold in the year 2017 is 1,061,355,615.09 Baht compared to 1,047,558,008.61 Baht in 2016, increased by 13,797,606.48 Baht or 1.32%. This is from the increase in labor cost in Thailand which is higher than other Asian producers. Therefore, the company has to improve the skills of sewers continuously. Moreover, The company's strategy is innovative by using high-technology machines in order to add value to products and be competitive

In real estate business, the company continues to develop projects which sell houses in cheap, good standard of buildings, great locations and nice environment. There are three on-going projects which are Siwarat 9, Siwarat 10 and Siwarat 11. This year, the company is affected by low purchasing power, strict in housing loans from financial institutions. As a result, total sales in real estate business in 2017 was 72,853,834 Baht, compared to total sales in 2016 amounted 106,868,500 Baht. It went down 34,014,666 Baht or 31.83%.

Castle Peak Holdings Ltd. holds 41 percent direct investment in Castle Peak Pulp and Paper Industries Co. Ltd (Thailand) (An Associated Company) This associate invested in Yueyang Fengli Pulp and Paper Industry Co., Ltd which operate in pulp and paper industry, located in Hunan province, the Republic of China. In 2017, the Company recorded loss on impairment of assets in amount of 7,300,000 Baht from such associates in the consolidated financial statements and the separate financial statements.

#### 2. Results of the operations

The company's ability to make profits in 2017 was lower than in 2016. The gross profit ratio of 2017 was 7.03 % in the consolidated financial statement, compared to 11.97 % in 2016. Also the gross profit ratio of 2017 was 7.56 % in the separate financial statement, compared to 12.42 % in 2016. The reason was the decrease number of sales from customers. Moreover, the operating profit ratio of 2017 was (4.33) % in the consolidated financial statement, compared to 2.19 % in 2016 and the operating profit ratio of 2017 was (3.13)% in the separate financial statement, compared to 6.42% in 2016. Also, the net profit ratio of 2017 was (8.04%) in the consolidated financial statement, compared to (7.76%) in 2016 and the net profit ratio of 2017 was (8.69%) in the separate financial statement of assets from an associate in 2016. Finally, return of equity (ROE) of 2017 was (12.45%) in the consolidated financial statement, compared to (12.36%) in 2016 and ROE of 2017 was (10.26%) in the separate financial statement, compared to (16.44%) % in 2016.

#### Explanations divided by the nature of business are below

#### Garment business:

Total sales in garment business in year 2017 were 1,117,248,825.04 Baht, compared to 1,160,482,069.96 Baht of sales in year 2016. It decreased 43,233,244.92 Baht or 3.73 percent from Thai Baht appreciation against US dollar. Cost of goods sold in 2017 was 1,061,355,615.09 Baht, compared to 1,047,558,008.61 Baht in 2016. It increased 13,797,606.48 Baht or 1.32 percent from the higher labor cost. This comes from an increase of a minimum wage of 300 Baht per day to 310 Baht per day and the cost of recruiting and hiring foreign workers. Sales and administrative costs showed 122,320,331.82 Baht in 2017 and 116,689,922.25 Baht in 2016. It increased 5,630,409.57 Baht or 4.83 percent. Therefore, the operating loss was 47,475,569.87 Baht in year 2017 and the operating profit amount 22,265,696.05 Baht in 2016. Loss increases 69,741,265.92 Baht.

#### Real estate business:

Total sales in real estate development business in year 2017 were 72,853,834 Baht, compared to 106,868,500 Baht of sales in year 2016. It decreased 34,014,666 Baht or 31.83 percent. This is because in 2016, there was government's policy to stimulate real estate sector, including the reduction of registration fees, transferring fees to 0.01%, and providing tax incentives for buyers. However, there is no such thing in 2017. Moreover, in 2017 ,the decrease of purchasing power of the customers and restrict loan from financial institutions affect the sales drop. Cost of goods sold in 2017 was 45,096,262.01Baht, compared to 68,153,401.54 Baht in 2016. It decreased 23,057,139.53 Baht or 33.83 percent because of less number of houses sold. Sales and administrative costs showed 32,396,729.41Baht in 2017 and 34,075,844.84 Baht in 2016. It decreased 1,679,115.43 Baht or 4.93 percent. As a result, there was a net loss of 4,305,171.15 Baht in year 2017, compared a net profit of 4,090,134.22 Baht in year 2016. The profit decreased 8,395,305.37 Baht

#### 3. Assets Management

Return on Assets (ROA) in 2017 was (6.93) in the consolidated financial statement, compared to (7.06) in 2016. ROA in 2017 was (5.80) in the separate financial statement, compared to (9.53) in 2016. This indicates that the company still needs to improve its asset management. The total asset turnover ratio of 2017 was 0.86 in the consolidated financial statement, compared to 0.91 in 2016. Also total asset turnover ratio of 2017 was 0.67 in the separate financial statement, compared to 0.62 in 2016. Moreover, the receivables turnover ratio of 2017 was 7.18 in the consolidated financial statement, compared to 8.02 in 2016. Account receivables turnover ratio of 2017 was 9.88 in the separate financial statement in 2017, the company can manage the receivables to be converted into cash slower than in 2016., but in the separate financial statement in 2017, the company can manage the receivables to be converted into cash faster than in 2016.

The consolidated financial statements as of 31 December 2017 display the total assets 1,472,357,627.93 Baht, compared to the total assets 1,335,134,328.67 Baht in 2016. The change is 137,223,299.26 Baht or accounts for 10.28 percent. The detail of change is below.

- Cash and cash equivalents in the consolidated financial statements as at December 31, 2017 and December 31, 2016 were Baht 33,171,363.55 and Baht 23,857,952.33 respectively, an increase of Baht 9,313,411.22 or 39.04 percent.

- Trade accounts receivable and other current receivables in the consolidated financial statements as at 31 December 2017 and 31 December 2016 amounted to 170,177,920.44 baht and 164,529,044.21 baht, respectively, an increase of 5,648,876.23 or 3.43 percent.

- Inventories in the garment business in the consolidated financial statements as of December 31, 2017 and December 31, 2016 were Baht 231,411,639.46 and Baht 218,125,709.05, respectively, increased by 13,285,930.41 or 6.09 percent.

- Inventories in real estate development business in the consolidated financial statements as at December 31, 2017 and December 31, 2016 were Baht 200,096,023.57 and Baht 220,025,789.89, respectively, decreased 19,929,766.32 or 9.06 percent.

- Land, building and equipments in the consolidated financial statements as at December 31, 2017 and December 31, 2016 amounted to Baht 402,181,314.17 and Baht 269,012,536.07, respectively, an increase of Baht 133,168,778.10 or 49.50% from the revaluation of land and buildings in 2017

The ageing of account receivable is in note 7 in financial statement.

#### 4. Liquidity Ratios

Sources and uses of funds

There was no significant change in the sources and uses of funds in operations. The company has strong relationships with customers and suppliers.

Capital structure

In 2017, the company's funding comes from debts less than equity. Debt to equity ratio (D/E ratio) of 2017 was 0.85 in the consolidated financial statement, compared to 0.74 in 2016. Moreover, debt to equity ratio of 2017 was 0.79 in the separate financial statement, compared to 0.75 in 2016. However, overall, The adequacy of liquidity

The current ratio was 1.62 in 2017 and 1.71 in 2016 in the consolidated financial statements and 1.25 in 2017 and 1.21 in 2016 in separate financial statements. These explain the company has sufficient liquidity to operate because the current assets are more than current liabilities.

In real estate business, there were the payment details for the current projects as at 31 December 2017 as below.

Name of	Total f sales	Total amount due			Received payment		Overdue payment		Payment not due	
projects	Baht	Baht	% of total sales	Baht	% of tota amount due	Baht	% of tota amount due	l Baht	% of total sales	
Siwarat 9	549,427,000.00	549,427,000.00	100	549,427,000.00	100		_			
Siwarat 10	439,910,501.00	421,347,834.00	95.78	420,897,834.00	99.89	450,000.00	0.11	18,562,667.00	4.22	
Siwarat 11	18,608,000.00	877,500.00	4.72	813,500.00	92.71	64,000.00	7.29	17,730,500.00	95.28	
Total	1,007,945,501.00	971,652,334.00		971,138,334.00		514,000.00		36,293,167.00		

Details of outstanding balances as at 31 December 2017 are as follows

Name of	_	rerdue yment	1-3 months overdue		4-6 months overdue		7-9 months overdue		10-12 months overdue	
projects	No. of buyers	Baht	No. of buyers	Baht	No. of buyers	Baht	No. of buyers	Baht	No. of buyers	Baht
Siwarat 10	1	450,000.00	-	-	-	-	1	450,000.00	-	_
Siwarat 11	4	64,000.00	2	16,000.00	1	25,500.00	-	-	1	22,500.00
Total	5	514,000.00	2	16,000.00	1	25,500.00	1	450,000.00	1	22,500.00

#### 5. Contractual Obligations

The disclosure is in Note 13 : overdrafts and short-term loans from financial institutions, No. 14 : Trade accounts payable and other payables , Note15 :Long-term loans from financial institutions.

#### 6. Forward looking

In the year 2018, the management expected sales growth in the garment business from the economic expansion of the United States and the European Union which are the main customers of the company. However, the volatility of the exchange rate in Thai Baht against US dollar and the increase of minimum wage are the important factors for the company in 2018.

The real estate sector, the sales are expected to increase in 2018 from increasing of consumer confidence. Moreover, the company has a marketing plan to boost sales in the current projects and launch new projects. However, there are still significant pressure factors, such as a careful lending policy from financial institutions which might affect the sales of the company.

Investors may access further information details from 56-1 displayed by the company at www.set.or.th or at the company website www.castlepeak.co.th

### 1. Overall policy

Castle Peak Holdings Public has transparency as a main policy to conduct its business. The company emphasizes on operations with fairness, respect for human rights, fair treat workers, responsibility to consumers and responsibility to the environment as ethics in operating businesses.

#### 2. Implementation and report preparation.

Castle Peak Holdings Public's practices meet standards both locally and internationally as follows

2.1 ISO 9001:2008.

ISO 9001:2008 quality system focuses on the operation of a fair and responsibility to consumers (Principle 1 and 5 of the SEC.), Good s from the company have to meet customers' standard and satisfaction. Moreover, the company focuses on continuous improvement of processes in manufacturing, and business management.

2.2 Labor standards, Thailand. (TLS 8001-2553)

Thailand's labor standards (TLS 8001-2553) focuses on the respect for human rights (principles of Article 3 of the SEC.) The company complies with labor rules in term of employment and working conditions such as wages, working hours, holidays and safety at work. This brings to the fairness at work and happy work place

2.3 White Factory Project

White Factory Project focuses on developing the community and society (principles of Article 7 of the SEC.) The policies are to provide training to workers in order to know the harm of drugs and be able to help the community.

2.4 Wrap System

The Wrap system focuses on responsibility for the consumer (principles of Article 5 of the SEC). Key issues include compliance with laws and regulations in the workplace, freedom of association and dialogue, detention and abuse, discrimination, labor law offenses, child labor offenses, compensation and benefits, hours worked, health and safety, customs standards, environment and safety.

2.5 C-TPAT system

The C-TPAT system, focusing on fair dealing and anti-corruption (principles of Article 1 and 2 of the SEC), anti-terrorism is to cooperate between government and business by the company agrees to develop security of the supply chain in order to facilitate the crossing and other privileges. The C-TPAT system includes the essentials of business partnerships, cabin safety, physical control, personnel safety, training, security and surveillance and threats and Security in Information Technology

## Corporate Social Responsibilities (CSR) (Cont.)

## 3. The business impact on social responsibility: None

#### 4. CSR After process

The company has donated various information technology equipments to Suan Kaew Foundation for public benefit.

## 5. Anti-corruption

Anti-corruption is one of the company's policy which approved by the Board of Directors as follows.

"The company does not accept corrupt any company prohibits bribery in all its forms, both public and private. The Company's procedures will be reviewed regularly order to match with laws. All directors, executives and employees must abide by this policy."

Moreover, the company gets the internal control department to be responsible for risk assessment and policies.

#### 6. Whistle Blowing

In order to maintain good corporate governance, company is open for all stakeholders to notify all illegal or unethical corruption activities to

Company Secretary 899 CPH Tower, Petchkasam Road, Bangkae Sub-district, Bangkae District, Bangkok 10160. Email : Onticha@castlepeak.co.th Telephone: 02-4550300 Protection

1. Whistleblowers can choose not to identify themselves, to avoid insecurity or damage.

2. Company will keep the information confidential and taking into account the safety of whistleblowers.

## Internal control and risk management.

## 1. Summary of the Board of Directors' opinions toward the company's internal control system.

The Board of director held the meeting on November 27, 2017. The committees assess five components of internal control by using the Committee of Sponsoring Organizations of the Tread way Commission (COSO) framework. It includes internal control system, risk assessment, the operational control system, the information systems and evaluation system. In conclusion, the committees all agree that the company has a good internal control.

# 2. The Audit Committees express their opinions that there is no any important problem found in the operation.

There are four audit committee's meetings in 2017.

- 1<sup>st</sup> meeting on February 28, 2017.
- 2<sup>nd</sup> meeting on May 12, 2017.
- 3<sup>rd</sup> meeting on August 11, 2017.
- 4<sup>th</sup> meeting on November 13, 2017.

## 3. Head of Internal Audit

Ms.Porntip Sripitaksakul, the head of internal audit is a qualified internal auditor. She works effectively and strictly. Any appointment, transfer or dismissal of this position needs the approval by the Audit Committee.

	Related transaction
First translation	Castle Peak Holdings Public Co., Ltd and Castle Peak Pulp and Paper
	Industries Co., Ltd.
Туре	Investment with registered capital THB 100,000,000
Relationship	Castle Peak Holdings Public Co., Ltd invested 41% of the shares and
	Success Real Estate Co., Ltd 59% of the shares
Reason	Investment in an associate which manufactures pulp and paper in
	Republic of China.
Second translation	Castle Peak Holdings Public Co., Ltd and Castle Peak Pulp and Paper
	Industries Co., Ltd.
Туре	Financial support in the ratio of investment
Relationship	Castle Peak Holdings Public Co., Ltd provides financial support in
	maximum of 41%
Reason	Provide financial support to an associate which manufactures pulp
	and paper in Republic of China

# INDEPENDENT AUDITOR'S REPORT

### To the Shareholders of Castle Peak Holdings Public Company Limited

### Opinion

I have audited the financial statements of Castle Peak Holdings Public Company Limited and its subsidiaries, which comprise the consolidated and separate statements of financial position as at December 31, 2017, and the related consolidated and separate statements of comprehensive income, changes in shareholders' equity and cash flows for the year then ended, and notes to the consolidated financial statements, including a summary of significant accounting policies.

In my opinion, the consolidated and separatefinancial statements referred to above present fairly, in all material respects, the financial position of Castle Peak Holdings Public Company Limited and its subsidiaries and as at December 31, 2017, their financial performance and cash flows for the year then ended in accordance with Thai Financial Reporting Standards.

### Basis for Opinion

I conducted my audit in accordance with Thai Standards on Auditing. My responsibilities under those standards are further described in the Auditor's Responsibilities for the Audit of the Financial Statements section of my report. I am independent of the Group in accordance with the Code of Ethics for Professional Accountants as issued by the Federation of Accounting Professions as relevant to my audit of the financial statements, and I have fulfilled my other ethical responsibilities in accordance with the Code. I believe that the audit evidence I have obtained is sufficient and appropriate to provide a basis for my opinion.

### **Key Audit Matters**

Key audit matters are those matters that, in my professional judgment, were of most significance in my audit of the financial statements of the current period. These matters were addressed in the context of my audit of the financial statements as a whole, and in forming my opinion thereon, and I do not provide a separate opinion on these matters. I have determined the matters described below to be the key audit matters.

### Loss on impairment of assets

### <u>Risk</u>

As disclosed in Note 10, the group management has considered the recover value of assets and provided the allowance for impairment of investment of Baht 41.00 million in the separate financial statements and allowance for doubtful accounts of other receivable and accrued interest income totaling Baht 115.55 million and allowance for doubtful accounts of Baht 7.30 million in the consolidated and separate financial statements.

I focused on this area as the amount of an impairment of assets is significant and the determining the appropriate level depends on judgment made by management in assessing future recoverable value.

### My audit addressed the risk

My procedures included an examining of relevance supporting evidences, evaluating and interviewing management's judgment and assumption used, and checked the consistency of underlying assumptions and the adequacy of disclosure.

### Unrecognised deferred tax assets

### <u>Risk</u>

As disclosed in Note 16, the Group has not recorded deferred tax assetsamounting to Baht 54.78 million in the consolidated financial statements and Baht 37.90 million in the separate financial statements due to the recognition of deferred tax assets are based on this opportunity by implementing that relies on the discretion of the management. The expectation for utilization of the asset is dependent on many factors, including the appropriateness of the temporary differences of tax and the adequacy of future taxable income to support such recognition.

### INDEPENDENT AUDITOR'S REPORT (Cont.)

I focused on this area as the amount of unrecognized deferred tax assets is significant and the determining the appropriate level depends on judgment made by management in assessing future taxable income.

### My audit addressed the risk

My procedures included evaluating and interviewing management's judgment and assumption used, and assessed the past performance against business plans used by the Group to determine the future taxable income.

### Other Information

Management is responsible for the other information. The other information comprise the information included in annual report of the Group, but does not include the financial statements and my auditor's report thereon. The annual report of the Group is expected to be made available to me after the date of this auditor's report.

My opinion on the financial statements does not cover the other information and I do not express any form of assurance conclusion thereon.

In connection with my audit of the financial statements, my responsibility is to read the other information and, in doing so, consider whether the other information is materially inconsistent with the financial statements or my knowledge obtained in the audit or otherwise appears to be materially misstated.

When I read the annual report of the Group, if I conclude that there is a material misstatement therein, I am required to communicate the matter to those charged with governance for correction of the misstatement.

### Responsibilities of Management and Those Charged with Governance for the Financial Statements

Management is responsible for the preparation and fair presentation of the financial statements in accordance with Thai Financial Reporting Standards, and for such internal control as management determines is necessary to enable the preparation of financial statements that are free from material misstatement, whether due to fraud or error.

In preparing the financial statements, management is responsible for assessing the Group's ability to continue as a going concern, disclosing, as applicable, matters related to going concern and using the going concern basis of accounting unless management either intends to liquidate the Group or to cease operations, or has no realistic alternative but to do so.

Those charged with governance are responsible for overseeing the Group's financial reporting process.

### Auditor's Responsibilities for the Audit of Financial Statements

My objectives are to obtain reasonable assurance about whether the financial statements as a whole are free from material misstatement, whether due to fraud or error, and to issue an auditor's report that includes my opinion. Reasonable assurance is a high level of assurance, but is not a guarantee that an audit conducted in accordance with Thai Standards on Auditing will always detect a material misstatement when it exists. Misstatements can arise from fraud or error and are considered material if, individually or in the aggregate, they could reasonably be expected to influence the economic decisions of users taken on the basis of these financial statements.

As part of an audit in accordance with Thai Standards on Auditing, I exercise professional judgment and maintain professional skepticism throughout the audit. I also :

• Identify and assess the risks of material misstatement of the financial statements, whether due to fraud or error, design and perform audit procedures responsive to those risks, and obtain audit evidence that is sufficient and appropriate to provide a basis for my opinion. The risk of not detecting a material misstatement resulting from fraud is higher than for one resulting from error, as fraud may involve collusion, forgery, intentional omissions, misrepresentations, or the override of internal control.

# INDEPENDENT AUDITOR'S REPORT (Cont.)

- Obtain an understanding of internal control relevant to the audit in order to design audit procedures that are appropriate in the circumstances, but not for the purpose of expressing an opinion on the effectiveness of the Group's internal control.
- Evaluate the appropriateness of accounting policies used and the reasonableness of accounting estimates and related disclosures made by management.
- Conclude on the appropriateness of management's use of the going concern basis of accounting and, based on the audit evidence obtained, whether a material uncertainty exists related to events or conditions that may cast significant doubt on the Group's ability to continue as a going concern. If I conclude that a material uncertainty exists, I am required to draw attention in my auditor's report to the related disclosures in the financial statements or, if such disclosures are inadequate, to modify my opinion. My conclusions are based on the audit evidence obtained up to the date of my auditor's report. However, future events or conditions may cause the Group to cease to continue as a going concern.
- Evaluate the overall presentation, structure and content of the financial statements, including the disclosures, and whether the financial statements represent the underlying transactions and events in a manner that achieves fair presentation.
- Obtain sufficient appropriate audit evidence regarding the financial information of the entities or business activities within the Group to express an opinion on the financial statements. I am responsible for the direction,
- Supervision and performance of the group audit. I remain solely responsible for my audit opinion.

I communicate with those charged with governance regarding, among other matters, the planned scope and timing of the audit and significant audit findings, including any significant deficiencies in internal control that I identify during my audit.

I also provide those charged with governance with a statement that I have complied with relevant ethical requirements regarding independence, and to communicate with them all relationships and other matters that may reasonably be thought to bear on my independence, and where applicable, related safeguards.

From the matters communicated with those charged with governance, I determine those matters that were of most significance in the audit of the financial statements of the current period and are therefore the key audit matters. I describe these matters in my auditor's report unless law or regulation precludes public disclosure about the matter or when, in extremely rare circumstances, I determine that a matter should not be communicated in my report because the adverse consequences of doing so would reasonably be expected to outweigh the public interest benefits of such communication.

The engagement partner on the audit resulting in this independent auditor's report is Mr. Jadesad a Hungsapruek.

(Mr. Jadesada Hungsapruek) Certified Public Accountant Registration No. 3759

Karin Audit Company Limited February 27, 2018

# STATEMENTS OF FINANCIAL POSITION

# CASTLE PEAK HOLDINGS PUBLIC COMPANY LIMITED AND SUBSIDIARIES AS AT DECEMBER 31, 2017

					Unit : Baht
		Consolidated fina	ncial statements	Separate financ	ial statements
	Note	2017	2016	2017	2016
Assets					
Currrent assets					
Cash and cash equivalents	6	33,171,363.55	23,857,952.33	16,802,891.14	4,811,201.19
Trade and other current receivables	7	170,177,920.44	164,529,044.21	83,902,225.23	110,185,746.60
Inventories					
- Garment business	8	231,411,639.46	218,125,709.05	153,570,045.66	161,703,636.00
- Real estate business	9	200,096,023.57	220,025,789.89	70,541,584.34	93,688,809.90
Current portion of long-term loans	5,10	57,700,000.00	-	57,700,000.00	-
Short-term loans and advances	5	205,052,106.00	205,052,106.00	227,859,414.40	205,052,106.00
Total current assets		897,609,053.02	831,590,601.48	610,376,160.77	575,441,499.69
Non-currrent assets					
Long-term loans and other non-current receivables	5,10	37,500,000.00	102,500,000.00	37,500,000.00	102,500,000.00
Investments in subsidiaries and associates	10	3,019,201.72	3,023,623.68	248,007,380.00	248,007,380.00
Other long-term investments		1,519,470.00	1,338,700.00	1,290,900.00	1,139,200.00
Property, plant and equipment	11	402,181,314.17	269,012,536.07	243,404,314.16	133,731,103.55
Investment properties	12	108,914,040.72	109,802,597.24	109,315,695.72	110,204,252.24
Deposits with commitment		5,225,632.46	2,266,106.24	3,365,447.83	-
Deferred tax assets	16	218,468.48	446,298.47	-	-
Other non - current assets		16,170,447.36	15,153,865.49	7,437,758.09	6,730,787.29
Total non - current assets		574,748,574.91	503,543,727.19	650,321,495.80	602,312,723.08
Total assets		<u>1,472,357,627.93</u>	1,335,134,328.67	1,260,697,656.57	1,177,754,222.77

The accompanying notes are an integral part of these financial statements.

# STATEMENTS OF FINANCIAL POSITION (Cont.)

# CASTLE PEAK HOLDINGS PUBLIC COMPANY LIMITED AND SUBSIDIARIES AS AT DECEMBER 31, 2017

					Unit : Baht
		Consolidated fina	ancial statements	Separate finan	cial statements
	Note	2017	2016	2017	2016
Liabilities and equity					
Current liabilities	12	440 117 201 00	200 054 701 56	212 261 622 10	200 000 259 61
Overdrafts and short - term loans from financial institutions		442,117,321.00	389,854,701.56	313,361,633.10	300,090,358.61
Trade and other current payables	14	101,286,230.32	96,655,039.22	62,016,605.44	62,155,625.08
Current portion of long-term loans form a financial institution		12,000,000.00	-	-	-
Short-term loans	5	-	-	112,247,000.00	113,247,000.00
Total current liabilities		555,403,551.32	486,509,740.78	487,625,238.54	475,492,983.69
Non-current liabilities					
Long-term loans from a financial institution	15	7,000,000.00	14,000,000.00	-	-
Liability under finance lease		-	69,877.40	-	-
Deferred tax liabilities	16	71,467,669.01	28,125,514.53	43,320,696.13	4,860,921.95
Non-current provisions for employee benefit	17	43,131,696.00	38,878,120.00	24,613,225.00	23,000,067.00
Total non-current liabilities		121,599,365.01	81,073,511.93	67,933,921.13	27,860,988.95
Total liabilities		677,002,916.33	567,583,252.71	555,559,159.67	503,353,972.64
Equity					
Share capital					
Authorized share capital					
40,000,000 common shares, Baht 10 par value		400,000,000.00	400,000,000.00	400,000,000.00	400,000,000.00
Issued and paid - up share capital					
40,000,000 common shares, Baht 10 par value		400,000,000.00	400,000,000.00	400,000,000.00	400,000,000.00
Premium on ordinary shares		164,000,000.00	164,000,000.00	164,000,000.00	164,000,000.00
Retained earnings					
Appropriated - legal reserve		31,839,616.42	31,839,616.42	31,839,616.42	31,839,616.42
Unappropriated		(74,130,360.94)	8,307,222.64	(52,122,034.18)	7,780,505.91
Other components of equity		273,615,216.12	163,373,996.90	161,420,914.66	70,780,127.80
Equity attributable to owners of the Company		795,324,471.60	767,520,835.96	705,138,496.90	674,400,250.13
Non-controlling interests		30,240.00	30,240.00	-	-
Total equity		795,354,711.60	767,551,075.96	705,138,496.90	674,400,250.13
Total liabilities and equity		1 472 357 627 93	1,335,134,328.67	1 260 697 656 57	1 177 754 999 77
The accompanying notes are an integral part of these financial statements					

The accompanying notes are an integral part of these financial statements.

39

# STATEMENTS OF COMPREHENSIVE INCOME

Unit : Baht

# CASTLE PEAK HOLDINGS PUBLIC COMPANY LIMITED AND SUBSIDIARIES FOR THE YEAR ENDED DECEMBER 31, 2017

					Unit : Dant
		Consolidated fina	ancial statements	Separate finar	icial statements
	Note	2017	2016	2017	2016
- Revenue from sales	5	1,190,102,659.04	1,267,350,569.96	798,210,060.96	746,551,383.07
Cost of sales	5	1,106,451,877.10	1,115,711,410.15	737,838,848.90	653,839,223.21
Gross profit (loss)		83,650,781.94	151,639,159.81	60,371,212.06	92,712,159.86
Dividends received	5	74,000.00	-	65,000.00	19,999,988.00
Interest income	5	1,787,030.96	10,463,856.74	2,456,547.30	11,735,564.12
Gain on exchange rate		14,250,524.93	9,713,116.32	11,350,359.56	5,415,857.99
Other income		3,433,685.89	6,728,522.51	2,358,177.52	5,685,847.42
Profit before expenses		103,196,023.72	178,544,655.38	76,601,296.44	135,549,417.39
Distribution costs		45,391,439.78	45,645,022.64	31,879,166.09	27,719,205.85
Administrative expenses		109,372,675.45	105,166,154.95	69,694,256.51	59,878,368.81
Loss on impairment of assets	10	7,300,000.00	115,550,109.70	7,300,000.00	156,550,109.70
Financial costs	5	26,152,207.43	24,987,408.16	25,381,002.14	24,657,154.55
Total expenses		188,216,322.66	291,348,695.45	134,254,424.74	268,804,838.91
Share of profit (loss) of investment in an associate	10	4,421.96	4,972.76	-	-
Profit (loss) before income tax expense			(112,809,012.83)	(57,653,128.30)	(133,255,421.52)
Income tax expense (income)	16, 19	12,290,316.27	(12,343,906.71)	13,089,544.33	(12,812,593.44)
Profit (loss) for the year		(97,315,037.17)	(100,465,106.12)	(70,742,672.63)	(120,442,828.08)
Other comprehensive income					
Item that is or may be reclassified to profit or loss :					
Currency translation change in an associate	10	-	-	-	-
Item that will not be reclassified to profit or loss :					
Land and buildings - revaluation surplus		156,398,341.01	-	126,851,149.25	-
Defined benefit plan actuarial gains		-	9,550,683.00		3,852,310.00
Other comprehensive income before income tax expense		156,398,341.01	9,550,683.00	126,851,149.25	3,852,310.00
Income tax expense	16, 19	(31,279,668.20)	-	(25,370,229.85)	-
Other comprehensive income (loss) for the year		125,118,672.81	9,550,683.00	101,480,919.40	3,852,310.00
Total comprehensive income for the year		27,803,635.64	(90,914,423.12)	30,738,246.77	(116,590,518.08)
Profit (loss) attributable to :					
Owners of the Company		(97,315,037.17)	(100,465,106.12)	(70,742,672.63)	(120,442,828.08)
Non-controlling interests		-	-		-
Profit (loss) for the period		(97,315,037.17)	(100,465,106.12)	(70,742,672.63)	(120,442,828.08)
Total comprehensive income attributable to:					
Owners of the Company		27,803,635.64	(90,914,423.12)	30,738,246.77	(116,590,518.08)
Non-controlling interests		-	-	-	-
Total comprehensive income for the year		27,803,635.64	(90,914,423.12)	30,738,246.77	(116,590,518.08)
Basic earnings (loss) per share		(2.43)	(2.51)	(1.77)	(3.01)
Weighted average number of oridinary shares (shares)		40,000,000	40,000,000	40,000,000	40,000,000

The accompanying notes are an integral part of these financial statements.

FOR THE YEAR ENDED DECEMBER 31, 2017									Unit : Baht
			Cor	Consolidated financial statements	icial stateme	nts			
				Other co	Other components of equity	f equity			
					Currency		Equity		
				Revaluation	translation	Total	attributable		
	Issued Premium on	n Retained earings	earings	increment in	changes	other	to	Non-	
	and paid-up ordinary	Legal		land and	.드	components	owners of	controlling	Total
	share capital shares	reserve	Unappropriated	building	associate	of equity	the Company	interests	equity
Balance as of January 1, 2016	400,000,000.00 164,000,000.00	0 31,839,616.42	87,319,130.11	87,319,130.11 175,276,512.55	I	175,276,512.55 858,435,259.08	858,435,259.08	30,240.00	30,240.00 858,465,499.08
Comprehensive income for the year :									
Profit (loss)			(100,465,106.12)		ı	'	(100,465,106.12)	-	(100,465,106.12)
Other comprehensive income			9,550,683.00		'	'	9,550,683.00		9,550,683.00
Total comprehensive income for the year		1 	(90,914,423.12)			'	(90,914,423.12)	'	(90,914,423.12)
Transfer to retained earnings		-	11,902,515.65	11,902,515.65 (11,902,515.65)		(11,902,515.65)			
Balance at December 31, 2016	400,000,000.00 164,000,000.00	0 31,839,616.42	8,307,222.64	163,373,996.90	1	163,373,996.90	163,373,996.90 767,520,835.96	30,240.00	30,240.00 767,551,075.96
Comprehensive income for the period :									
Profit or loss		I	(97,315,037.17)	,	,		(97,315,037.17)		(97,315,037.17)
Other comprehensive income		-		125,118,672.81		125,118,672.81	125,118,672.81		125,118,672.81
Total comprehensive income (loss) for the period	T	1	(97,315,037.17)	125,118,672.81	1	125,118,672.81	27,803,635.64		27,803,635.64
Transfer to retained earnings		I	14,877,453.59	(14,877,453.59)	,	(14,877,453.59)			
Balance at December 31, 2017	400.000.000.00 164.000.000.00	0 31,839,616.42	(74,130,360.94)	273,615,216,12	•	273,615,216.12	795,324,471.60	30,240.00	795,354,711.60

41

# STATEMENTS OF CHANGES IN EQUITY

			Separat	Separate financial statements	nts		
					Other components of equity	ents of equity	
	Issued and		Retained earnings	earnings	Revaluation	Total	
	paid - up share capital	Premium on ordinary shares	Legal reserve	Unappropriated	increment in Unappropriated Land and building	other components of equity	Total
Balance as of January 1, 2016	400,000,000.00	164,000,000.00	31,839,616.42	116,038,311.93	79,112,839.86	79,112,839.86	790,990,768.21
Comprehensive income for the period :							
Profit or loss		I	I	(120,442,828.08)			(120,442,828.08)
Other comprehensive income		I		3,852,310.00			3,852,310.00
Total comprehensive income (loss) for the period	I	1	1	(116,590,518.08)	1	I	(116,590,518.08)
Transfer to retained earnings		I	I	8,332,712.06	(8,332,712.06)	(8,332,712.06)	I
Balance at December 31, 2016	400,000,000.00	164,000,000.00	31,839,616.42	7,780,505.91	70,780,127.80	70,780,127.80	674,400,250.13
Comprehensive income for the period :							
Profit or loss		ı		(70,742,672.63)			(70,742,672.63)
Other comprehensive income		ı		ı	101,480,919.40	101,480,919.40	101,480,919.40
Total comprehensive income (loss) for the period	I	1	1	(70,742,672.63)	101,480,919.40	101,480,919.40	30,738,246.77
Transfer to retained earnings		I	I	10,840,132.54	(10,840,132.54)	(10,840,132.54)	I
Balance at December 31, 2017	400,000,000.00	164,000,000.00	31,839,616.42	(52,122,034.18)	161,420,914.66	161,420,914.66	705,138,496.90

STATEMENTS OF CHANGES IN EQUITY (CONT)

CASTLE PEAK HOLDINGS PUBLIC COMPANY LIMITED AND SUBSIDIARIES

42 ANNUAL REPORT 2017

The accompanying notes are an integral part of these financial statements.

# STATEMENTS OF CASH FLOWS

### CASTLE PEAK HOLDINGS PUBLIC COMPANY LIMITED AND SUBSIDIARIES

FOR THE YEAR ENDED DECEMBER 31, 2017

				Unit : Baht
-	Consolidated fina	incial statements	Separate finance	cial statements
-	2017	2016	2017	2016
- CASH FLOW FROM OPERATING ACTIVITIES				
Profit (loss) before income tax	(85,024,720.90)	(112,809,012.82)	(57,653,128.30)	(133,255,421.52)
Adjustments to reconcile profit (loss) to cash				
provided by (used in) operating activities :				
Trade and other current receivables (increase)	(6,500,573.37)	21,313,353.86	26,283,171.59	17,226,943.98
decrease				
Inventories (increase) decrease				
- Garment business	(24,806,834.41)	17,022,102.63	2,033,590.34	(12,169,774.43)
- Real estate business	20,857,588.23	(36,528,751.56)	23,147,225.56	(25,009,450.56)
Other non - current assets (increase) decrease	(17,729.00)	(111,331.00)	(11,434.00)	(162,476.00)
Trade and other current payables increase	4,241,302.28	(35,285,081.36)	(28,206.58)	(13,172,413.95)
(decrease)				
Non-current provisions for employee benefit	7,050,076.00	6,128,229.00	3,607,658.00	3,280,440.00
Depreciation and amortization	29,317,705.01	27,102,654.02	20,889,690.74	18,256,909.18
Unrealized loss (gain) on exchange rate	(3,390,720.74)	1,217,335.54	(2,757,873.47)	1,434,443.77
Share of profit (loss) of investment in an	4,421.96	4,972.76	-	-
associate				
Allowance for (reversal of) declining value of	11,520,904.00	579,096.00	6,100,000.00	-
inventories - garment business				
Loss on impairment of assets (Note 10)	7,300,000.00	115,550,109.70	7,300,000.00	156,550,109.70
Allowance for (reversal of) impairment loss on	(180,770.00)	(181,025.00)	(151,700.00)	(152,700.00)
other long-term investments				
Loss (gain) on disposal of assets	(74,999.00)	(21,301.41)	(74,999.00)	-
Loss on assets writen-off	46,575.52	86.00	-	17.00
Dividend income	(74,000.00)	-	(65,000.00)	(19,999,988.00)
Interest income	(1,787,030.96)	(10,463,856.74)	(2,456,547.30)	(11,735,564.12)
Interest expense	24,737,856.01	23,636,276.06	24,743,149.23	24,040,366.60
Total adjustment of profit (loss)	(16,780,949.37)	17,153,855.68	50,905,596.81	5,131,441.65
Non-current employee benefit paid	(2,796,500.00)	(252,000.00)	(1,994,500.00)	(252,000.00)
Income tax paid	(2,291,518.62)	(2,546,446.38)	(1,107,331.06)	(597,975.22)
Income tax return	1,349,882.77	1,073,379.20	626,886.70	782,831.50
Net cash provided by (used in) operating activities	(20,519,085.22)	15,428,788.50	48,430,652.45	5,064,297.93

The accompanying notes are an integral part of these financial statements.

43

# STATEMENTS OF CASH FLOWS (CONT)

### CASTLE PEAK HOLDINGS PUBLIC COMPANY LIMITED AND SUBSIDIARIES

FOR THE YEAR ENDED DECEMBER 31, 2017

				Unit : Baht
	Consolidated fin	ancial statements	Separate finan	cial statements
	2017	2016	2017	2016
CASH FLOW FROM INVESTING ACTIVITIES				
Interest received	1,787,030.96	2,036,324.94	2,142,523.34	3,899,255.61
Dividend received	74,000.00	-	65,000.00	19,999,988.00
Loans and advances to related parties	-	-	(49,352,658.72)	(43,361,244.47)
Proceeds from loans and advances to related parties	-	-	26,545,350.32	53,161,244.47
Cash paid for purchase of investment in a subsidiary	-	-	-	(15,000,000.00)
Cash paid for purchases of property, plants and equipment	(4,955,069.12)	(5,964,017.23)	(2,689,979.02)	(3,515,496.51)
Proceeds from disposal of property, plants and equipment	75,000.00	21,308.41	75,000.00	-
Cash paid for purchases of investment properties	(55,330.00)	(14,000.00)	(55,330.00)	(14,000.00)
Cash paid for purchases of intangible assets	(292,980.00)	(331,000.00)	(292,980.00)	(331,000.00)
Decrease (increase) in deposits with commitment	(2,959,526.22)	19,929,711.37	(3,365,447.83)	21,865,594.98
Net cash provided by (used in) investing activities	(6,326,874.38)	15,678,327.49	(26,928,521.91)	36,704,342.08
CASH FLOW FROM FINANCING ACTIVITIES				
Interest paid	(25,206,147.34)	(23,772,403.92)	(24,842,955.94)	(23,995,053.32)
Increase (decrease) in overdrafts and short - term loans	_ / /			
from financial institutions	56,435,395.56	(43,889,161.22)	16,332,515.35	(20,826,392.08)
Repayment of borrowings and advances from related parties	-	-	(21,000,000.00)	(18,130,007.45)
Proceeds from borrowings and advances from related parties	-	-	20,000,000.00	9,130,007.45
Repayment of liability under financial lease	(69,877.40)	(115,388.95)	-	-
Proceeds from long - term loans from financial institutions -	5,000,000.00	12,000,000.00		-
Net cash provided by (used in) financing activities	36,159,370.82	(55,776,954.09)	(9,510,440.59)	(53,821,445.40)
				(40.050.005.00)
Net increase (decrease) in cash and cash equivalents	9,313,411.22	(24,669,838.10)	11,991,689.95	(12,052,805.39)
Cash and cash equivalents at the beginning of the year	23,857,952.33	48,527,790.43	4,811,201.19	16,864,006.58
Cash and cash equivalents at the end of the year	33,171,363.55	23,857,952.33	16,802,891.14	4,811,201.19

### Supplemental disclosures of cash flow information:

### Non-cash transactions

The Company and a subsidiary have revalued their land and buildings which caused increase in value of land and buildings totaling Baht 156.40 million in consolidated financial statements and Baht 126.85 million in separate financial statements for the year ended December 31, 2017

# NOTES TO FINANCIAL STATEMENTS

### CASTLE PEAK HOLDINGS PUBLIC COMPANY LIMITED AND SUBSIDIARIES

FOR THE YEAR ENDED DECEMBER 31, 2017

### 1. General information

Castle Peak Holdings Public Company Limited ("the Company") was registered on April 1, 1994, with registration number 0107537001056. The registered office is located at 899 Petchkasam Road, Bangkae Sub-district, Bangkae District, Bangkok.

The principal business activities of the Company and subsidiaries ("the Group") are garment manufacturing to export and property development.

### 2. Basis for preparation of the consolidated financial statements

The consolidated financial statements comprise the financial statements of the Company and subsidiaries ("the Group"). Subsidiaries, whose financial and operating policies are substantially direct or indirect controlled by the Company as follows:

		Country of Percentage of		e of holding
Subsidiaries	Nature of business	incorporation	2017	2016
Direct :				
C.P.G. Garment Co., Ltd.	Manufacturing and	Thailand	99.94	99.94
	export garment			
Castle Peak Real Estate Co., Ltd.	Real estate	Thailand	99.99	99.99
Indirect :				
Sun Property Co., Ltd.	Real estate	Thailand	99.98	99.98
Aek Thana Property Co., Ltd.	Real estate	Thailand	99.98	99.98

Investment in other companies in which the Company significant influence is shown as "Investments in associates" under equity method in the consolidated financial statements, and record under cost method for the separate financial statements.

### 3. Basis of preparation of the financial statements

### 3.1 Statement of compliance

The financial statements are prepared in accordance with Thai Financial Reporting Standards ("TFRS") including related interpretations and guidelines promulgated by the Federation of Accounting Professions (FAP); applicable rules and regulations of the Thai Securities and Exchange Commission.

The FAP has issued new and revised TFRSs effective for annual accounting periods beginning on or after January 1, 2017. The adoption of these new and revised TFRSs did not have any material effect on the accounting policies, methods of computation, financial performance or position of the Group/Company.

In addition to the above new and revised TFRSs, the FAP has issued a number of new and revised TFRSs which are effective for annual financial periods beginning on or after January 1, 2018 and have not been adopted in the preparation of these consolidated financial statements. The Group/Company has made a preliminary assessment of the potential initial impact on the financial statements of these new and revised TFRSs and expects that there will be no material impact on the financial statements in the period of initial application.

### 3.2 Basis of measurement

The financial statements have been prepared on the historical cost basis except as disclosed in the accounting policies.

### 3.3 Functional and presentation currency

The financial statements are presented in Thai Baht, which is the Group's functional currency.

### 3.4 Use of estimates and judgements

The preparation of financial statements in conformity with TFRS requires management to make judgements, estimates and assumptions that affect the application of policies and reported amounts of assets, liabilities, income and expenses. Actual results may differ from estimates.

The estimates and underlying assumptions are reviewed on an ongoing basis. Revisions to accounting estimates are recognised in the period in which estimates are revised and in any future periods affected.

### 4. Significant accounting policies

### 4.1 Income

4.1.1 Revenues from the sales of goods are recognised when the significant risks and rewards of ownership of the goods have been transferred to the buyer.

4.1.2 Revenues from the sales of real estate development projects are recognized when the construction works are completed and the ownerships have been transferred to buyers.

4.1.3 Revenue from services is recognized when the services have been rendered.

4.1.4 Interest income is recognised on an accrual basis based on the effective interest rate.

4.1.5 Rental income is recognised as revenue over the period of the lease term.

4.1.6 Dividend income is recognised when obtain the right to receive the dividend.

4.1.7 Other income is recognised on an accrual basis.

### 4.2 Expenses

4.2.1 Expenses are recognized on an accrual basis.

4.2.2 Payments made under operating leases are recognised on a straight-line basis over the term of

### the lease.

4.2.3 Finance costs comprise interest expense and unwinding of the discount on provisions and contingent consideration . Borrowing costs that are not directly attributable to the acquisition, construction or production of a qualifying asset are recognised in profit or loss using the effective interest method.

### 4.3 Income tax

Income tax expense for the year comprises current and deferred tax. Current and deferred tax are recognised in profit or loss except to the extent that they relate to a business combination, or items recognised directly in equity or in other comprehensive income.

Current tax is the expected tax payable or receivable on the taxable income or loss for the year, using tax rates enacted or substantively enacted at the reporting date, and any adjustment to tax payable in respect of previous years.

Deferred tax is recognised in respect of temporary differences between the carrying amounts of assets and liabilities for financial reporting purposes and the amounts used for taxation purposes. Deferred tax is not recognised for the following temporary differences: the initial recognition of goodwill; the initial recognition of assets or liabilities in a transaction that is not a business combination and that affects neither accounting nor taxable profit or loss; and differences relating to investments in subsidiaries and jointly-controlled entities to the extent that it is probable that they will not reverse in the foreseeable future.

The measurement of deferred tax reflects the tax consequences that would follow the manner in which the Group expects, at the end of the reporting period, to recover or settle the carrying amount of its assets and liabilities.

Deferred tax is measured at the tax rates that are expected to be applied to the temporary differences when they reverse, using tax rates enacted or substantively enacted at the reporting date.

Deferred tax assets and liabilities are offset if there is a legally enforceable right to offset current tax liabilities and assets, and they relate to income taxes levied by the same tax authority on the same taxable entity, or on different tax entities, but they intend to settle current tax liabilities and assets on a net basis or their tax assets and liabilities will be realised simultaneously.

A deferred tax asset is recognised to the extent that it is probable that future taxable profits will be available against which the temporary differences can be utilised. Deferred tax assets are reviewed at each r eporting date and reduced to the extent that it is no longer probable that the related tax benefit will be realised.

### 4.4 Cash and cash equivalents

Cash and cash equivalents comprise cash on hand, saving deposits, call and highly liquid short-term investments. Deposits restricted in use are shown as other non-current assets.

### 4.5 Trade and other accounts receivable

Trade and other accounts receivable are carried at anticipated realizable value after allowance for doubtful receivables. An allowance is estimated on the basis of management's assessment of long overdue debts which may not be collectible. Bad debts are written off during the year in which they are identified.

### 4.6 Inventories

### Garment business

The Group values its inventories at the lower of cost or net realizable value. Inventories are valued as follows:

- Finished goods and work in process at specific batch costing

- Raw materials and supplies at moving average.

### Real estate business

Real estate development projects are presented at lower of cost or net realizable value. Cost comprises expenditure that is directly attributable to the acquisition of land, land improvement, construction cost, utilities, project management cost, borrowing costs and other direct relevance costs to the project.

### 4.7 Investments in subsidiaries and associates

Investments in subsidiary companies and associates are recorded at cost method in the separate financial statements and investments in associated companies are recorded at equity method in the consolidated financial statements.

### 4.8 Long-term investment

Investments in securities available for sales are stated at fair value. The diminution of carrying value is represented as unrealized gain or loss in equity.

The Group will consider the impairment of investment whether there is any indication that investment may be impaired. The impairment loss will be recognized as expenses in profit or loss.

### 4.9 Property, plant and equipment

Equipment is presented at cost less accumulated depreciation and impairment losses.

Land and buildings are stated at their revalued amounts. The revalued amount is the fair value determined on the basis of the property's existing use at the date of revaluation less any subsequent accumulated depreciation and impairment losses.

Cost includes expenditure that is directly attributable to the acquisition of the asset. The cost of self-constructed assets includes the cost of materials and direct labour, any other costs directly attributable to bringing the assets to a working condition for their intended use, the costs of dismantling and removing the items and restoring the site on which they are located, and capitalised borrowing. Purchased software that is integral to the functionality of the related equipment is capitalised as part of that equipment.

Gains and losses on disposal of an item of property, plant and equipment are determined by comparing the proceeds from disposal with the carrying amount of property, plant and equipment, and are recognised net within other income in profit or loss. When revalued assets are sold, the amounts included in the revaluation reserve are transferred to retained earnings.

Depreciation is charged to profit or loss on a straight-line basis over the estimated useful lives of each component of an item as follows :

years
years

Depreciation methods, useful lives and residual values are reviewed at each financial year-end and adjusted if appropriate.

### 4.10 Investment properties

Investment properties are properties which are held to earn rental income, for capital appreciation or for both, but not for sale in the ordinary course of business, use in the production or supply of goods or services or for administrative purposes.

Investment properties are stated at cost less accumulated depreciation and impairment losses.

Cost includes expenditure that is directly attributable to the acquisition of the investment property. The cost of self-constructed investment property includes the cost of materials and direct labour, and other costs directly attributable to bringing the investment property to a working condition for its intended use and capitalised borrowing costs.

Depreciation is charged to profit or loss on a straight-line basis over the estimated useful lives of each component of an item as follows:

Building and other constructions 20 years

Depreciation methods, useful lives and residual values are reviewed at each financial year-end and adjusted if appropriate.

### 4.11 Impairment of assets

The carrying amounts of the Group's assets are reviewed at each report date to determine whether there is any indication of impairment. If any such indication exists, the asset's recoverable amount is estimate. Impairment with cost, if assets exceed its recoverable amount, the Group will recognize an impairment loss in profit or loss.

Calculation of recoverable amount

The recoverable amount is the greater of the asset's net selling price and value in use. In assessing value in use, the estimated future cash flows are discounted to their present value using a pre-tax discount rate that reflects current market assessments of the time value of money and the risks specific to the asset. For an asset that does not generate cash inflows largely independent of those from other assets, the recoverable amount is determined for the cash-generating unit to which the asset belongs.

### Reversal of impairment

An impairment loss is reversed if there has been a change in the estimates used to determine the recoverable amount.

An impairment loss is reversed only to the extent that the asset's carrying amount does not exceed the carrying amount that would have been determined, net of depreciation or amortization, if no impairment loss had been recognized. All reversals of impairment losses are recognized in profit or loss.

### 4.12 Trade and other payables

Trade and other payables are stated at cost.

### 4.13 Employee benefit obligations

The Group's employee benefit obligation in respect of post-employment benefits under defined benefit plans recognized in the financial statements based on calculations by the independent actuary using the projected unit credit method estimating the amount of future benefit that employees have earned in return for their service in the current and prior periods; that benefit is discounted to determine its present value.

The Group recognises all actuarial gains and losses arising from defined benefit plans in other comprehensive income and all expenses related to defined benefit plans in profit or loss.

Short-term employee benefits

Short-term employee benefit obligations are measured on an undiscounted basis and are expensed as the related service is provided.

### 4.14 Provisions

A provision is recognised if, as a result of a past event, the Group has a present legal or constructive obligation that can be estimated reliably, and it is probable that an outflow of economic benefits will be required to settle the obligation. Provisions are determined by discounting the expected future cash flows at a pre-tax rate that reflects current market assessments of the time value of money and the risks specific to the liability. The unwinding of the discount is recognised as finance cost.

### 4.15 Foreign currency risk

Transactions in foreign currencies are translated to Thai Baht at the foreign exchange rates ruling at the dates of the transactions.

Monetary assets and liabilities denominated in foreign currencies at the reporting date are translated to Thai Baht at the foreign exchange rates ruling at that date. Foreign exchange differences arising on translation are recognised in profit or loss.

Non-monetary assets and liabilities measured at cost in foreign currencies are translated to Thai Baht using the foreign exchange rates ruling at the dates of the transactions.

The revenues and expenses of foreign entities are translated to Thai Baht at rates approximating the foreign exchange rates ruling at the dates of the transactions.

Foreign exchange differences arising on translation are recognised in other comprehensive income and presented in the foreign currency translation reserve in equity until disposal of the investment.

### 4.16 Financial instrument

Financial assets were shown in statements of financial position composed of cash and cash equivalents, loans, investments, accounts receivable. Financial liabilities were shown in statements of financial position composed of bank overdrafts, accounts payable and borrowings. The accounting policy of each item would be disclosed in separated items. The Group made a foreign exchange forward contract in order to prevent any risks from unstable

of exchange rate. A forward contract will determine a fixed exchange rate in the future of assets and liabilities which will be received or paid. Outstanding forward foreign exchange contracts are marked to market by comparing contract rate to forward market rates with similar maturities. At each reporting date, the unrealized gain or losses on outstanding forward foreign exchange contracts are reflected in profit or loss.

### 4.17 Basic earnings (loss) per share

Basic earnings (loss) per share are calculated by dividing profit (loss) for the year attributable to equity holders of the Company by weighted average number of ordinary shares outstanding during the year. The Company does not have any other equivalent ordinary share for diluted earnings per share calculation.

### 4.18 Segment reporting

Segment results that are reported to the Group's executive committee (the chief operating decision maker) include items directly attributable to a segment as well as those that can be allocated on a reasonable basis.

### 4.19 Fair value estimation

The Group estimates fair value for land, buildings and investment properties. The different levels of fair value estimation have been defined as follows :

- Quoted prices (unadjusted) in active markets for identical assets or liabilities (Level 1).

- Inputs other than quoted prices included within level 1 that are observable for the asset or liability, either directly (that is, as prices) or indirectly (that is, derived from prices) (Level 2).

- Inputs for the asset or liability that are not based on observable market data (that is, unobservable inputs) (Level 3).

The Group discloses the fair value measurement of above items in related notes to financial statement.

### 5. Related Party transactions

### 5.1 The related parties and relationship

Parties	Relationship
C.P.G. Garment Co., Ltd.	Subsidiary
Castle Peak Real Estate Co., Ltd.	Subsidiary
Aek Thana Property Co., Ltd.	Subsidiary (indirect owned throughout Castle Peak Real
	Estate Co., Ltd.)
Castle Peak Pulp & Paper Industries Co., Ltd.	Associate
Yueyang Fengli Pulp & Paper Industry Co., Ltd.	Associate (indirect owned throughout Castle Peak Pulp &
	Paper Co., Ltd.)

5.2 Significant transactions for the years ended December 31, 2017 and 2016, with related parties, were as follows:

					Unit : Baht
		Consolidated finar	ncial statements	Separate financi	al statements
	Pricing - policy	2017	2016	2017	2016
Sales - raw materials and wages	(1)				
C.P.G. Garment Co., Ltd.		-	-	17,485,198.00	13,660,516.17
Sales - equipment	(1)				
C.P.G. Garment Co., Ltd.		-	-	75,000.00	-
Interest income	(2)				
C.P.G. Garment Co., Ltd.		-	-	679,777.39	1,290,046.56
Yueyang Fengli Pulp & Paper Indus	try Co., Ltd	. 1,766,362.00	1,229,580.94	1,766,362.00	1,229,580.94
Castle Peak Pulp & Paper Industries	s Co., Ltd.				
(Note 10)			9,131,821.97		9,131,821.97
Total	:	1,766,362.00	10,361,402.91	2,446,139.39	11,651,449.47
Dividend income	(3)				
Castle Peak Real Estate Co., Ltd.		-	-	-	19,999,988.00
Purchases - inventories and wage	s (1)				
C.P.G. Garment Co., Ltd.		-	-	26,027,573.76	5,971,477.25
Interest expense	(2)				
Castle Peak Real Estate Co., Ltd.		-	-	7,144,204.64	7,476,667.51
Management remuneration		12,894,095.00	14,619,232.00	10,254,271.00	9,909,967.00

Pricing policies are as follows:

- (1) Cost plus margin
- (2) Interest rate at MLR/ MLR+0.25 of a local bank or actual incurred rate
- (3) Upon declaration

5.3 Significant assets and liabilities at December 31, 2017 and 2016, with related parties, were as follows:

				Unit : Baht
 (	Consolidated fina	ncial statements	Separate financ	ial statements
_	2017	2016	2017	2016
Trade account receivable				
Subsidiary				
C.P.G. Garment Co., Ltd.	-	-	4,757,218.26	12,090,984.92
Other current receivables				
Interest receivable				
Subsidiary				
C.P.G. Garment Co., Ltd.	-	-	350,667.80	36,643.84
Associate				
Castle Peak Pulp & Paper Industries Co., Ltd.	72,370,123.53	55,345,092.78	72,370,123.53	55,345,092.78
Less allowance for doubtful account (Note 10)	(72,370,123.53)	(55,345,092.78)	(72,370,123.53)	(55,345,092.78)
Net	-	_	350,667.80	36,643.84
Other receivable				
Associate				
Castle Peak Pulp & Paper Industries Co., Ltd.	34,634,451.91	34,634,451.91	34,634,451.91	34,634,451.91
Less allowance for doubtful accounts (Note 10	)) (34,634,451.91)	(34,634,451.91)	(34,634,451.91)	(34,634,451.91)
Net			-	-
Total	-	-	350,667.80	36,643.84
Current portion of long-term loans				
Castle Peak Pulp & Paper Industries Co., Ltd.	65,000,000.00	-	65,000,000.00	-
Less allowance for doubtful accounts (Note 10	)) (7,300,000.00)	-	(7,300,000.00)	-
Net	57,700,000.00		57,700,000.00	-
Short-term loans and advance				
Subsidiary				
C.P.G. Garment Co., Ltd.	_	_	22,807,308.40	-
Associates				
Yueyang Fengli Pulp & Paper Industry Co., Ltd.	28,637,106.00	28,637,106.00	28,637,106.00	28,637,106.00
Castle Peak Pulp & Paper Industries Co., Ltd.	176,415,000.00	176,415,000.00	176,415,000.00	176,415,000.00
Total	205,052,106.00	205,052,106.00	227,859,414.40	205,052,106.00

### Unit : Baht

				Unit . Dant		
	Consolidated fina	ncial statements	Separate financial statements			
-	2017	2016	2017	2016		
Long-term loans and other non-current						
receivables						
Long-term loans						
Associate						
Castle Peak Pulp & Paper Industries Co., Ltd.	37,500,000.00	102,500,000.00	37,500,000.00	102,500,000.00		
Interest receivable						
Associate						
Castle Peak Pulp & Paper Industries Co., Ltd.	8,545,534.26	25,570,565.01	8,545,534.26	25,570,565.01		
Less allowance for doubtful accounts (Note 1	.0) (8,545,534.26)	(25,570,565.01)	(8,545,534.26)	(25,570,565.01)		
Interest receivable, net				-		
Total	37,500,000.00	102,500,000.00	37,500,000.00	102,500,000.00		
Trade account payable						
Subsidiary						
C.P.G. Garment Co., Ltd.	-	-	2,204,875.66	223,965.33		
Other current payable - interest payable						
Subsidiary						
Castle Peak Real Estate Co., Ltd.	-	-	587,612.50	601,139.90		
Short-term loans						
Subsidiary						
Castle Peak Real Estate Co., Ltd.	-	-	112,247,000.00	113,247,000.00		

# 5.4 Movement of short-term loans and advances to related parties during the year ended December 31, 2017 were as follows :

							Unit : Baht
			Consolida	ted financial	statements		
				Gain (loss)			
	December 31,			on exchange	Transfers in	December 31,	Interest
	2016	Increase	(Decrease)	rate	(out)	2017	rate (%)
Loans to :							
Associates							
Yueyang Fengli Pulp &							
Paper Industry Co., Ltd.	28,637,106.00	-	-	-	-	28,637,106.00	6.50
Castle Peak Pulp & Pape	r						
Industries Co., Ltd.	176,415,000.00	-	-	-	-	176,415,000.00	6.25-6.50
Total	205,052,106.00	-	-	-	-	205,052,106.00	

Unit : Baht

	Separate financial statements									
				Gain (loss)						
	December 31,			on exchange	Transfers in	December 31,	Interest			
	2016	Increase	(Decrease)	rate	(out)	2017	rate (%)			
Loans to :										
Subsidiary										
C.P.G. Garment Co., Ltd.	-	48,800,000.00	(26,000,000.00)	-	-	22,800,000.00	6.25			
Associates										
Yueyang Fengli Pulp &										
Paper Industry Co., Ltd. (2	1) 28,637,106.00	-	-	-	-	28,637,106.00	6.50			
Castle Peak Pulp & Paper										
Industries Co., Ltd.	176,415,000.00	-	-	-	-	176,415,000.00	6.25-6.50			
Advances to :										
Subsidiaries										
C.P.G. Garment Co., Ltd.	-	552,658.72	(545,350.32)	-	-	7,308.40	None			
Total	205,052,106.00	49,352,658.72	(26,545,350.32)	-	-	227,859,414.40				

5.5 Movement of long-term loans to a related party during the year ended December 31, 2017 were as follows :

Unit : Baht

						onit . Dant
		Consoli	dated / Separa	te financial sta	tements	
	December 31, 2016	Increase	(Decrease)	Transfers in (out)	December 31, 2017	Interest rate (%)
Loans to :						
Associate						
Castle Peak Pulp &						
Paper Industries Co., Ltd						
- Current portion of	-	-	-	65,000,000.00	65,000,000.00	
long-term loans						
- Long-term loans	102,500,000.00	-	-	(65,000,000.00)	37,500,000.00	
Total	102,500,000.00				102,500,000.00	6.25
Less allowance for (2)						
doubtful accounts						
(Note 10)	-	(7,300,000.00)	-	-	(7,300,000.00)	
Net	102,500,000.00	(7,300,000.00)	-	_	95,200,000.00	

5.6 Movement of short-term loans and advances from related parties during the year ended December 31, 2017 were as follows :

					Unit : Baht					
	Separate financial statements									
	December 31, 2016	Increase	(Decrease)	December 31, 2017	Interest rate (%)					
Loans from :										
Subsidiary										
Castle Peak Real Estate Co., Ltd.	113,247,000.00	20,000,000.00	(21,000,000.00)	112,247,000.00	6.25					
Total	113,247,000.00	20,000,000.00	(21,000,000.00)	112,247,000.00						

- (1) Loan of USD 820,000 bears interest rates at MLR+0.25% p.a.. The principal and accrued interest expense will be repaid within August 24, 2017. However, on August 1, 2017, the Company entered into an amendment to extend the repayment period to August 24, 2018.
- (2) The Company has entered into long-term agreements. These loans bear interest rates at MLR, but not over 15% p.a.. The principals and accrued interest expenses will be repaid during the year 2018 and 2019.

Except for the above mentioned, as of December 31, 2017 and 2016, loans to and loans from related parties are in term of promissory notes, which are due on call, bear interest rate at MLR or MLR+0.25% p.a. of a local bank.

These loans to and from related parties have no collateral.

# 6. Cash and cash equivalents

				Unit : Baht				
	Consolidated finar	Consolidated financial statements Separate financial sta						
	2017	2016	2017	2016				
Cash	93,027.00	95,000.00	40,000.00	40,000.00				
Current accounts	32,591,900.35	23,271,775.60	16,678,562.49	4,677,363.69				
Saving deposits	486,436.20	491,176.73	84,328.65	93,837.50				
Total	33,171,363.55	23,857,952.33	16,802,891.14	4,811,201.19				

# 7. Trade and other current receivables

Unit : Baht

		Consolidated fina	ncial statements	Separate financ	ial statements
_	Note	2017	2016	2017	2016
Trade accounts receivable					
- Related party	5	-	-	4,757,218.26	12,090,984.92
- Other parties		165,804,076.29	158,111,994.87	76,008,340.74	93,679,432.47
Total trade accounts receivables		165,804,076.29	158,111,994.87	80,765,559.00	105,770,417.39
Other accounts receivable					
- Related party	5	107,004,575.44	89,979,544.69	107,355,243.24	90,016,188.53
- Other parties		4,373,844.15	6,417,049.34	2,785,998.43	4,378,685.37
Less allowance for doubtful accounts	5	(107,004,575.44)	(89,979,544.69)	(107,004,575.44)	(89,979,544.69)
Other accounts receivable, net		4,373,844.15	6,417,049.34	3,136,666.23	4,415,329.21
Total		170,177,920.44	164,529,044.21	83,902,225.23	110,185,746.60

Aging analyses for trade accounts receivable were as follows:

	Consolidated fina	ncial statements	Separate financial statements			
	2017	2016	2017	2016		
Related party						
Within credit term	-	-	4,757,218.26	223,176.43		
Over due						
- Not over 3 months	-	-	-	7,732,386.51		
- Over 3 months but not over 6 months	-	-	-	17,324.31		
- Over 6 months but not over 12 months	-	-	-	1,163,615.95		
- Over 12 months				2,954,481.72		
Total			4,757,218.26	12,090,984.92		
Other parties						
Within credit term	161,217,351.78	139,706,486.94	74,755,117.68	90,665,299.18		
Over due						
- Not over 3 months	4,586,724.51	18,405,507.93	1,253,223.06	3,014,133.29		
Total	165,804,076.29	158,111,994.87	76,008,340.74	93,679,432.47		
Iotal	165,804,076.29	158,111,994.87	/6,008,340.74	93,679,432.47		

Links Delet

### 8. Inventories - garment business

			Unit : Baht	
Consolidated fina	ncial statements	Separate financial statement		
2017 2016		2017	2016	
19,424,264.98	21,143,715.23	10,712,882.99	11,905,390.68	
106,545,447.20	92,978,552.46	71,202,730.64	76,226,718.55	
100,292,476.96	91,417,758.92	69,608,354.66	60,750,406.31	
17,249,450.32	13,164,778.44	8,146,077.37	12,821,120.46	
243,511,639.46	218,704,805.05	159,670,045.66	161,703,636.00	
(12,100,000.00)	(579,096.00)	(6,100,000.00)	-	
231,411,639.46	218,125,709.05	153,570,045.66	161,703,636.00	
	2017 19,424,264.98 106,545,447.20 100,292,476.96 17,249,450.32 243,511,639.46 (12,100,000.00)	19,424,264.98         21,143,715.23           106,545,447.20         92,978,552.46           100,292,476.96         91,417,758.92           17,249,450.32         13,164,778.44           243,511,639.46         218,704,805.05           (12,100,000.00)         (579,096.00)	2017         2016         2017           19,424,264.98         21,143,715.23         10,712,882.99           106,545,447.20         92,978,552.46         71,202,730.64           100,292,476.96         91,417,758.92         69,608,354.66           17,249,450.32         13,164,778.44         8,146,077.37           243,511,639.46         218,704,805.05         159,670,045.66           (12,100,000.00)         (579,096.00)         (6,100,000.00)	

The cost of inventories which is recognised as an expense and included in cost of sale of goods for the year ended December 31, 2017 amounted to Baht 1,104.87 million (2016 : Baht 1,047.56 million) in the consolidated statements of comprehensive income and Baht 707.94 million (2016: Baht 623.47 million) in the separate statements of comprehensive income.

In 2017, the Group recognised an allowance for decline in value of inventories adjusted to net realisable value of Baht 15.30 million and recognised a recovery of allowance for decline in value of inventories of Baht 3.78 million (2016 : recognised a reversal of allowance for decline in value of inventories of Baht 0.58 million).

### 9. Inventories- real estate business

				Unit : Baht
	Consolidated fina	ncial statements	Separate financ	cial statements
	2017		2017	2016
Land	206,600,403.00	202,482,961.00	85,689,465.00	85,689,465.00
Land development	33,739,418.39	33,681,198.39	2,092,252.50	2,092,252.50
Construction in progress	595,265,358.84	576,027,358.76	236,076,115.30	230,777,181.22
Infrastructure	125,581,797.69	124,002,262.95	36,399,440.36	36,335,496.61
Construction development costs	36,059,873.36	31,809,574.49	7,131,092.68	5,740,480.26
Others	680,000.00	680,000.00		
Total	997,926,851.28	968,683,355.59	367,388,365.84	360,634,875.59
Less cumulative costs transferred to				
cost of sales	(797,830,827.71)	(748,657,565.70)	(296,846,781.50)	(266,946,065.69)
Net	200,096,023.57	220,025,789.89	70,541,584.34	93,688,809.90

As at December 31, 2017, inventories- real estate business of the Company and subsidiaries totaling Baht 159.55 million (2016 : Baht 155.97 million) in consolidated financial statements and Baht 36.34 million (2016 : Baht 34.37 million) in separate financial statements, are mortgaged as collateral for long-term loans (Note 15) and letters of guarantee for construction and maintenance of infrastructures (Note 23).

# 10. Investments in subsidiaries and associates

										Unit : Baht
			Paid-i				Consolidated financial stateme		statements	
	-	ype of	capita (Thousa				Investm	Investment at equity meth		y method
Name		usiness	Baht		(%)		201	7		2016
Investment in associates :-										
Castle Peak Pulp & Paper Co	o., Ltd. Pul	.p & paper	100	,000	41	.00		-		-
Thanee Watana Co., Ltd. (1)	Re	al estate	3	,750	49	.00	3,019	,201.72		3,023,623.68
Total investment in associat	:es					=	3,019	,201.72		3,023,623.68
										Unit : Baht
		Paid-in			Se	para	ate financi	al statem	en	ts
		capital	Ownership					D: :   -		•
	Type of	(Thousand	interest	inves	tment at	cos	t method	Divide	ena	income
Name	business	Baht)	(%)	2	2017		2016	2017		2016
Investments in subsidiaries : ·	-									
C.P.G. Garment	Manufacturing	5								
Co., Ltd.	and export garment	46,200	99.94	46,1	.70,000.00	46	,170,000.00		-	-
Castle Peak Real Estate	Real estate	200,000	99.99	199,9	99,880.00	199	,999,880.00		-	19,999,988.00
Co., Ltd.										
Investment in										
associates :-										
Castle Peak Pulp & Paper Co., Ltd.	Holding	100,000	41.00	41,0	00,000.00	41	,000,000.00		-	-
Thanee Watana Co., Ltd. (1)	Real estate	3,750	49.00	1,8	37,500.00	1	,837,500.00		-	-
Less allowance for impairmen	t			(41,0	00,000.00)	(41	000,000.00)		-	-
Total				248,0	07,380.00	248	,007,380.00		-	19,999,988.00

<sup>(1)</sup> Not started its core business.

The share of comprehensive income (loss) of two associates in the consolidated statements of comprehensive income for the year ended December 31, 2017 amounted to Baht 0.00 million (2016 : Baht (0.00) million), were computed from the financial statements which audited by other auditors.

In December 2016, a subsidiary (C.P.G. Garment Co., Ltd.) increased authorized share capital of Baht 15.00 million. The Company wholly invested in such increment, totaling Baht 15.00 million. The Company's interest in such company therefore, was increased from 99.90% to 99.94%.

In August 2016, a director, who is a major shareholder, made a declaration of intention to propose to the Company offers for purchase loans, accrued interest, liabilities for loan guarantee both associate (Castle Peak Pulp & Paper Industries Co., Ltd. "CPPP") and oversea associate of an associate (Yueyang Fengli Pulp & Paper Industry Co., Ltd. "Yueyang") to the Company, included assignment/purchase the Company entire investment in CPPP of 4,100,000 shares, all together of Baht 307,552,106.

Consequently, the Company provided allowance for impairment of investment of Baht 41.00 million in the separate financial statements and allowance for doubtful accounts of other current receivable and other non-current receivable totaling Baht 115.55 million in the consolidated and separate financial statements. These transactions were presented under loss on impairment of assets of Baht 115.55 million in the consolidated statements of income of and of Baht 156.55 million under the separate statements of income for the year ended December 31, 2016. In addition, the Company does not recognise interest income since July 1, 2016.

In November 2016, the mentioned director submitted the letter to confirm his previous purchase proposal to the Company board of director.

On January 19, 2018, CPPP submitted an intention proposal to the Company in order to propose for loan restructure for term loans.

On January 25, 2018, the mentioned letter has been considered in the board of director meeting. A director, who offered to purchase the investment in CPPP has purposed to cancel his intention to purchase investment in CPPP. Since CPPP offered to make final repay by March 31, 2020, so the Company can use such repay amount as its working capital and has an opportunity to receive dividend in the future. Thus, the Company would have more benefit by investing in CPPP. The board, therefore, has approved to continue hold investment in CPPP.

On February 20, 2018, the Company and CPPP have entered into loan restructure agreement for term loans, details as follows,

1) Borrower agrees to make installment to repay term loans principle of Baht 102,500,000 as follows:

1<sup>st</sup> installment, repay within February 28, 2018, amounted to Baht 40,000,000

2<sup>nd</sup> installment, repay within March 31, 2019, amounted to Baht 30,000,000

3<sup>rd</sup> installment, repay within March 31, 2020, amounted to Baht 32,500,000

2) During the installment period as said in 1, the lender would not charge interest for these loans

3) In case the borrower satisfied to repay the lender according to 1, lender would forgive accrued interest and accrued guarantee fee as repayment proportionate.

4) In case of default, lender has right to execute the lawsuit for unpaid principle and unforgiven accrued interest and accrued guarantee fee as said in 3.

As per loan restructure agreement, the Company recognized allowance for doubtful accounts of long term based to fair value of Baht 7.30 million in the consolidated and separate financial statements. This transaction was presented under loss on impairment of assets of Baht 7.30 million in the consolidated and separate statements of income for the year ended December 31, 2017.

On February 27, 2018, the Company has received the 1st installment of Baht 40.00 million as identified in the loan restructure agreement.

# 11. Property, plant and equipment

Unit : Baht

		Consolidat	ed financial sta	atements	
	As at December 31, 2016	Increase	Decrease	Transfer in (out)	As at December 31, 2017
Cost plus revaluation surplus :					
Land and improvement	46,304,335.50	-	-	-	46,304,335.50
Land - revaluation surplus	134,770,313.20	97,973,250.00	-	-	232,743,563.20
Buildings	116,188,190.52	156,700.00	-	-	116,344,890.52
Buildings - revaluation surplus	266,729,947.63	58,425,091.01	-	-	325,155,038.64
Cost :					
Machinery and equipment	338,870,311.83	1,334,656.59	(134,300.00)	-	340,070,668.42
Furniture and office equipment	118,709,970.15	1,149,479.14	-	-	119,859,449.29
Leasehold building improvement	3,949,846.28	-	-	-	3,949,846.28
Other constructions	355,562.61	-	-	-	355,562.61
Vehicles	35,803,511.42	1,641,442.00	-	-	37,444,953.42
Asset on the way	-	672,791.39	-	-	672,791.39
Total cost	1,061,681,989.14	161,353,410.13	(134,300.00)	-	1,222,901,099.27
Accumulated depreciation :					
Land improvement	(10,298,398.70)	-	-	-	(10,298,398.70)
Building	(104,083,751.38)	(1,938,184.77)	-	-	(106,021,936.15)
Building - revaluation surplus	(197,282,764.69)	(18,596,816.99)	-	-	(215,879,581.68)
Machinery and equipment	(325,522,873.82)	(5,892,517.94)	134,299.00	-	(331,281,092.76)
Furniture and office equipment	(116,532,838.58)	(1,263,509.00)	-	-	(117,796,347.58)
Leasehold building improvement	(3,908,882.51)	(5,076.00)	-	-	(3,913,958.51)
Other constructions	(238,671.83)	(17,778.12)	-	-	(256,449.95)
Vehicles	(34,801,271.56)	(470,748.21)	-	-	(35,272,019.77)
Total accumulated depreciation	(792,669,453.07)	(28,184,631.03)	134,299.00	-	(820,719,785.10)
Net	269,012,536.07	133,168,779.10	(1.00)	-	402,181,314.17

Unit : Baht

	Separate financial statements				
	As at December 31, 2016	Increase	Decrease	Transfer in (out)	As at December 31, 2017
Cost plus revaluation surplus :					
Land and land improvement	40,104,335.50	-	-	-	40,104,335.50
Land - revaluation surplus	50,596,313.20	94,385,250.00	-	-	144,981,563.20
Buildings	90,369,339.19	-	-	-	90,369,339.19
Buildings - revaluation surplus	177,069,206.03	32,465,899.25	-	-	209,535,105.28
Cost :					
Machinery and equipment	219,496,417.80	1,065,809.38	(134,300.00)	-	220,427,927.18
Furniture and office equipment	72,422,731.93	951,378.25	-	-	73,374,110.18
Vehicles	4,707,007.94	-	-	-	4,707,007.94
Asset on the way	-	672,791.39	-	-	672,791.39
Total cost	654,765,351.59	129,541,128.27	(134,300.00)	-	784,172,179.86
Accumulated depreciation :					
Land improvement	(10,298,398.70)	-	-	-	(10,298,398.70)
Building	(86,324,460.97)	(1,071,540.61)	-	-	(87,396,001.58)
Building - revaluation surplus	(139,190,359.48)	(13,550,165.67)	-	-	(152,740,525.15)
Machinery and equipment	(210,187,861.36)	(4,158,168.99)	134,299.00	-	(214,211,731.35)
Furniture and office equipment	(70,907,383.16)	(940,795.33)	-	-	(71,848,178.49)
Vehicles	(4,125,784.37)	(147,246.06)	_	-	(4,273,030.43)
Total accumulated depreciation	(521,034,248.04)	(19,867,916.66)	134,299.00	-	(540,767,865.70)
Net	133,731,103.55	109,673,211.61	(1.00)	-	243,404,314.16

During the year 2017, the Company and a subsidiary have revalued their land and buildings by an independence appraiser, Chartered Valuation and Consultant Co., Ltd. and Siam Appraisal and Service Co., Ltd.. These revaluations caused increase in value of land of Baht 97.97 million, and buildings of Baht 58.43 million in consolidated financial statements, and increase in value of land of Baht 94.38 million, and buildings of Baht 32.47 million in separate financial statements. These revaluations have been recorded in statements of comprehensive income for the year ended December 31, 2017.

As at December 31, 2017, substantial parcels of land and construction thereon of the Group, with net carrying value of Baht 386.02 million (2016 : Baht 250.00 million) in the consolidated financial statements, and Baht 232.22 million (2016 : Baht 119.99 million) in the separate financial statements, were mortgaged as collateral for overdrafts and short-term loans from financial institutions of the Group (Note 13).

As at December 31, 2017, the Group had fully depreciated fixed assets which were still in active use at gross carrying value totaling Baht 467.46 million (2016 : Baht 450.85 million) in the consolidated financial statements and Baht 275.28 million (2016 : Baht 266.54 million) in the separate financial statements.

# 12. Investment properties

					Unit : Baht	
	Consolidated financial statements					
	As at December 31, 2016	Increase	Decrease	Transfer in (out)	As at December 31, 2017	
Cost :						
Land and land improvement	98,998,706.00	55,330.00	-	-	99,054,036.00	
Buildings and other constructions	37,755,071.56	-		-	37,755,071.56	
Total cost	136,753,777.56	55,330.00			136,809,107.56	
Accumulated depreciation :						
Land improvement	(80,552.01)	-	-	-	(80,552.01)	
Buildings and other constructions	(24,534,625.41)	(943,886.52)	-	-	(25,478,511.93)	
Total accumulated depreciation	(24,615,177.42)	(943,886.52)	-	-	(25,559,063.94)	
Allowance for impairment of assets						
Buildings and other constructions	(2,336,002.90)				(2,336,002.90)	
Total allowance for impairment						
of assets	(2,336,002.90)	-		-	(2,336,002.90)	
Net	109,802,597.24	(888,556.52)		-	108,914,040.72	

Unit : Baht

	Separate financial statements				
	As at December 31, 2016	Increase	Decrease	Transfer in (out)	As at December 31, 2017
Cost :					
Land and land improvement	99,400,361.00	55,330.00	-	-	99,455,691.00
Buildings	33,861,732.66				33,861,732.66
Total cost	133,262,093.66	55,330.00	-	-	133,317,423.66
Accumulated depreciation :					
Land improvement	(80,552.01)	-	-	-	(80,552.01)
Buildings	(22,977,289.41)	(943,886.52)		_	(23,921,175.93)
Total accumulated depreciation	(23,057,841.42)	(943,886.52)	-	-	(24,001,727.94)
Net	110,204,252.24	(888,556.52)	-	-	109,315,695.72

Fair value of investment properties as at December 31, 2017 is as follows:

				Unit : Baht	
	Consolidated finar	ncial statements	Separate financial statements		
	At cost	Fair value	At cost	Fair value	
Land	71,724,923.00	237,054,200.00	72,126,578.00	220,316,200.00	
Land and buildings	37,189,117.72	108,583,344.00	37,189,117.72	108,583,344.00	
Total	108,914,040.72		109,315,695.72		

Fair values are appraised values, performed by independence appraisers, Siam Appraisal Service Co., Ltd., UK. Valuations and Agency Co., Ltd. and announced by the Treasury Department, Land is valued by comparable sale price and buildings are valued by cost approach, level 2 of fair values hierarchy.

As at December 31, 2017, investment properties of the Company, with net carrying value of Baht 25.56 million (2016: Baht 26.12 million) in the consolidated and separate financial statements, were mortgaged as collateral for overdrafts and short-term loans from financial institutions of the Company (Note 13).

# 13. Overdrafts and short-term loans from financial institutions

				Unit : Baht
	Consolidated financial statements		Separate financial statements	
	2017	2016	2017	2016
Bank overdrafts	4,803,447.96	8,343,725.78	547,991.33	4,936,192.24
Short - term loans from banks				
- Packing credits	313,100,000.00	255,300,000.00	228,400,000.00	197,300,000.00
- Liability under trust receipts	124,213,873.04	126,210,975.78	84,413,641.77	97,854,166.37
Total	442,117,321.00	389,854,701.56	313,361,633.10	300,090,358.61

As at December 31, 2017, the Group has credit facilities with several banks totaling Baht 604.42 million (2016 : Baht 604.42 million) in the consolidated financial statements and Baht 439.00 million (2016 : Baht 439.00 million) in the separate financial statements. All loans are guaranteed by mortgaging land and construction thereon (Note 11), investment properties (Note 12), and personally guaranteed by certain Company directors.

Unit . Paht

### 14. Trade and other current payables

					Unit : Baht
		Consolidated financial statements		Separate financ	ial statements
	Note	2017	2016	2017	2016
Trade accounts payable					
- Related party	5	-	-	2,204,875.66	223,965.33
- Other parties		48,930,086.95	45,230,499.90	29,288,745.31	31,659,893.99
Total trade accounts payable		48,930,086.95	45,230,499.90	31,493,620.97	31,883,859.32
Other current payables					
- Related party	5	-	-	587,612.50	601,139.90
- Other parties		52,356,143.37	51,424,539.32	29,935,371.97	29,670,625.86
Total other current payables		52,356,143.37	51,424,539.32	30,522,984.47	30,271,765.76
Total		101,286,230.32	96,655,039.22	62,016,605.44	62,155,625.08

### 15. Long - term loans from financial institutions

				Unit : Baht
	Consolidated financial statements		Separate finan	cial statements
	2017	2016	2017	2016
Current portion of long-term loans	12,000,000.00	-	-	-
Long-term loans	7,000,000.00	14,000,000.00	-	-
Total	19,000,000.00	14,000,000.00		

As at December 31, 2017, the Company has letter of guarantee line of Baht 35.00 million which guaranteed by mortgaging inventories - real estate business of the Company (Note 9) and personally guaranteed by certain directors (2016: letter of guarantee of Baht 35.00 million, which guaranteed by mortgaging inventories- real estate business of the Company (Note 9) and personally guaranteed by certain directors).

As at December 31, 2017, two subsidiaries have credit facilities for its real estate project with local banks totaling Baht 202.30 million (2016 : Baht 202.30 million), which consists of 1) loan of Baht 102.30 million and 2) letter of guarantee of Baht 100.00 million. The loan carry interest rate at MLR- 1.25% p.a. and guaranteed by mortgaging inventories- real estate business of the subsidiary (Note 9), and personally guaranteed by certain directors. The repayment amount to free / withdraw the collateral of each unit will be repay as identified in the agreement.

### 16. Deferred tax

Deferred tax assets and liabilities as at December 31, 2017 and 2016 were as follows :

U	nit	:	Ba	ht
_				

	(	Consolidated financial statements				
	Asse	Assets		ities		
	2017	2016	2017	2016		
Deferred tax assets	9,532,928.14	16,666,768.19	-	-		
Deferred tax liabilities			(80,782,128.67)	(44,345,984.25)		
Total	9,532,928.14	16,666,768.19	(80,782,128.67)	(44,345,984.25)		
Set off of tax	(9,314,459.66)	(16,220,469.72)	9,314,459.66	16,220,469.72		
Net deferred tax assets						
(liabilities)	218,468.48	446,298.47	(71,467,669.01)	(28,125,514.53)		

### Unit : Baht

Separate	financial	statements
----------	-----------	------------

	2017	2016
Deferred tax assets	130,800.00	16,220,469.72
Deferred tax liabilities	(43,451,496.13)	(21,081,391.67)
Net deferred tax assets (liabilities)	(43,320,696.13)	(4,860,921.95)

65

Movements in deferred tax assets and liabilities during the year 2017 were as follows :

Unit : Baht

	Consolidated financial statements				
	At	(Charged) /	At		
	January 1, 2017	Profit or loss	Other comprehensive income	December 31, 2017	
Deferred tax assets :					
Investment properties	155,733.47	(38,933.39)	-	116,800.08	
Loss carry forward	201,279.00	(201,279.00)	-	-	
Others	89,286.00	12,382.40		101,668.40	
Total deferred tax assets	446,298.47	(227,829.99)	-	218,468.48	
Deferred tax liabilities :					
Investment in associate	7,960,989.94	(8,197,330.28)	-	(236,340.34)	
Land and buildings	(41,445,245.94)	3,882,930.74	(31,279,668.20)	(68,841,983.40)	
Investment properties	(2,661,728.25)	141,582.98	-	(2,520,145.27)	
Loss carry forward	7,915,469.72	(7,915,469.72)	-	-	
Others	105,000.00	25,800.00	_	130,800.00	
Total deferred tax liabilities	(28,125,514.53)	(12,062,486.28)	(31,279,668.20)	(71,467,669.01)	
Total credited (charged)		(12,290,316.27)	(31,279,668.20)		

Unit : Baht

	Separate financial statements				
	At	(Charged) /	(Charged) / Credited to:		
	January 1, 2017	Profit or loss	Other comprehensive income	December 31, 2017	
Deferred tax assets (liabilities)					
Investment in associate	8,200,000.00	(8,200,000.00)	-	-	
Land and buildings	(18,419,663.42)	2,858,542.41	(25,370,229.85)	(40,931,350.86)	
Investment properties	(2,661,728.25)	141,582.98	-	(2,520,145.27)	
Loss carry forward	7,915,469.72	(7,915,469.72)	-	-	
Others	105,000.00	25,800.00		130,800.00	
Net	(4,860,921.95)	(13,089,544.33)	(25,370,229.85)	(43,320,696.13)	

As at December 31, 2017, deferred tax assets arising from temporary differences and unused tax losses of Baht 54.78 million (2016 : Baht 37.84 million) in the consolidated financial statements and Baht 37.90 million (2016 : Baht 22.56 million) in the separate financial statements that have not been recognised because it is not probable that they will be able to utilise the tax benefit in the foreseeable future.

### 17. Non-current provisions for employee benefit

Movements in the present value of the defined benefit obligations were as follows :

		Unit : Baht
	Consolidated financial statements	Separate financial statements
Defined benefit obligations as at January 1, 2017	38,878,120.00	23,000,067.00
Recognised through profit or loss :		
Current service costs and interest	7,050,076.00	3,607,658.00
Benefit paid by projects	(2,796,500.00)	(1,994,500.00)
Defined benefit obligations as at December 31, 2017	43,131,696.00	24,613,225.00

### 18. Expenses by nature

Significant expenses by nature for the years ended December 31, 2017 and 2016, were as follows :

				Unit : Baht	
	Consolidated finar	ncial statements	Separate financial statements		
	2017	2016	2017	2016	
Raw materials and supplies used	640,793,342.44	608,526,569.86	445,109,535.06	383,126,340.08	
Changes in finished goods and					
work in process	(11,847,444.49)	20,053,681.45	6,216,495.60	4,225,699.82	
Increase in land, construction in					
progress and utilities during					
the year	24,993,196.82	99,000,554.61	5,362,877.83	53,769,698.49	
Changes in real estate under					
development projects	15,852,766.32	(36,874,733.75)	23,147,225.56	(25,009,450.56)	
Salary, wages and other employee benefits	431,787,687.00	428,159,558.00	261,965,759.00	243,798,336.00	
Depreciation and amortization	29,348,105.01	27,102,654.02	20,920,090.74	18,256,909.18	
Utility expenses	25,953,682.21	26,296,142.20	15,424,307.45	15,051,130.70	
Rental and services	21,681,129.25	21,896,807.46	13,568,576.62	9,441,613.38	
Transportation expense	7,476,449.77	7,717,457.84	4,304,988.39	3,474,061.64	
Repair and maintenance expenses	12,375,170.10	9,447,069.71	9,029,027.81	5,906,654.83	
Loss on declining value of inventories	11,520,904.00	579,096.00	6,100,000.00	-	

67

# 19. Income tax expense (income)

				Unit : Baht	
	Consolidated fina	ncial statements	Separate financial statements		
	2017	2016	2017	2016	
Income tax recognised in profit or loss					
Current tax expense :					
Current year	-	1,256,642.21	-	-	
Under provided in prior year		206,777.07			
		1,463,419.28			
Deferred tax expense :					
Movements in temporary differences	4,173,567.55	(11,513,641.28)	5,174,074.61	(10,720,187.74)	
Benefit of tax losses recognised	8,116,748.72	(2,293,684.71)	7,915,469.72	(2,092,405.70)	
	12,290,316.27	(13,807,325.99)	13,089,544.33	(12,812,593.44)	
Net	12,290,316.27	(12,343,906.71)	13,089,544.33	(12,812,593.44)	
Income tax recognized in other comprehens	ive				
income					
Land and buildings - revaluation surplus	31,279,668.20		25,370,229.85	=	

Reconciliation of effective tax rate

Unit : Baht

	Consolidated financial statements					
	Applicable		Applicable			
	tax rate (%)	2017	tax rate (%)	2016		
Accounting profit (loss) before income tax	20	(85,024,720.90)	20	(112,809,012.82)		
Tax at the applicable tax rate		(17,004,944.18)		(22,561,802.56)		
Tax effect of income and expenses that are n	ot taxable					
income or not deductible in						
determining taxable profit, net		29,295,260.45		14,016,344.85		
Benefit of tax losses recognised		-		(4,005,226.07)		
Under provided in prior year				206,777.07		
Net		12,290,316.27		(12,343,906.71)		

Unit : Baht

6
421.52)
084.30)
,258.35
767.49)
593.44)
, ( , (

### 20. Segment information

The Group has two reportable segments, as described below, which are the Group's strategic divisions. The strategic divisions offer different manufacturing and products, and are managed separately because they require different technology and marketing strategies. For each of the strategic divisions, the chief operating decision maker (CODM) reviews internal management reports on at least a quarterly basis. The following summary describes the operations in each of the Group's reportable segments.

Segment 1 Garment manufacturing

Segment 2 Development of real estate for sale

Information regarding the results of each reportable segment is included below. Performance is measured based on segment profit before tax and finance costs, as included in the internal management reports that are reviewed by the Group's CODM. Segment profit before tax and finance costs is used to measure performance as management believes that such information is the most relevant in evaluating the results of certain segments relative to other entities that operate within these industries.

				Ν	ОТ	'ES	6 T	0	FINANCIAL	STA	TEMEN	TS (CONT)
Unit : Million Baht					Net	1,267	ľ	1,267	5 5	(115) (25)	12 (100)	1,335
Unit : Mi			Add (less)	inter -	transactions	I	(20)	(20)	(35)		1 11	(430)
		9			Total	1,267	20	1,287	63			1,765
		2016			Others	I	'	ı				10
	ents			Real	estate	107	'	107	19			483
	Consolidated financial statements				Garment	1,160	20	1,180	44			1,272
	lidated finar				Net	1,190	'	1,190	(52)	(7) (26)	(3) (97)	1,472
	Conso		Add (less)	inter -	transactions	I	(48)	(48)	(13)			(440)
		2			Total	1,190	48	1,238	(39)			1,912
		2017			Others	I	'	I	1			10
				Real	estate	73	4	77	∞			461
					Garment	1,117	44	1,161	(47)			1,441
						External revenue	Inter-segment revenue	Total revenue	Segment results Unallocated income (expenses) Share of profit (loss) from	Loss on impairment of assets Financial costs	Income tax (expense) income Profit (loss) for the year	Segment assets

Information relating to business segments for the years ended December 31, 2016 and 2017 as follows:

### Geographical segments

In presenting information on the basis of geographical segments, segment revenue is based on the geographical location of customers. However, the Group has no assets located in foreign countries.

Geographical information

	Ur	nit : Million Baht
	2017	2016
Foreign countries	1,100	1,138
Domestic	90	129
Total revenue	1,190	1,267

### Major customer

Revenues from three major customers of the Group's garment manufacturing segment represent approximately Baht 824 million for the year 2017 (2016 : Baht 853 million) of the consolidated revenues.

### 21. Commitments from real estate developing projects

				Unit : Baht	
	Consolidated fina	ancial statements	Separate financial statements		
	2017	2016	2017	2016	
Value of sales already contracted during the year	82.68	74.03	46.91	49.73	
Cumulative value of sales already contracted	1,007.95	1,056.98	439.91	393.00	
As percentage of total sales of projects on hand (%	) 72.12	68.71	83.67	75.35	
Number of projects:					
Number of projects on hand at beginning of the ye	ar 5	5	1	1	
Number of new opened projects	-	-	-	-	
Number of closed projects	(1)		-		
Number of projects on hand at end of the year	4	5	1	1	

71

### 22. Financial instruments

### 22.1 Financial risk management policies

The Group is exposed to normal business risks from changes in market interest rates and currency exchange rates and from non-performance of contractual obligations by counterparties. The Group does not hold or issue derivative financial instruments for speculative or trading purposes.

### 22.2 Capital management

The objectives of the Group's capital management are to safeguard the Group's ability to continue as a going concern in order to provide returns to the Group's shareholders and benefits to other stakeholders. The management sets strategies to support the Group's operations for more efficiency, and better performances and stronger financial status, and capital management policies to maintain the optimal capital structure and cost of capital.

### 22.3 Interest rate risk

Interest rate risk derives from changes in interest rate. The Group has interest rate risk because their loans bear interest at the floating interest rate. If the interest rate significantly changes, it will be impact to the Group. The information of interest rate and maturity of long-term loans are disclosed in Note 15.

### 22.4 Foreign currency exchange rate risk

The Group has the foreign currency exchange rate risk related to assets and liabilities denominated in foreign currencies which have not made foreign currency exchange rate risk hedging.

As at December 31, 2017 and 2016, assets and liabilities denominated in foreign currencies which have not been hedged against foreign exchange rate risk, are summarized as follows:

		Consolidated financial statements				
	2	2017 2016				
	Assets	Liabilities	Assets	Liabilities		
JS Dollar	190	118	172	120		
Hong Kong Dollar	-	31	-	26		
				Unit : Million Bah		
		Separate financ	ial statements			

	2	017	2016		
	Assets	Liabilities	Assets	Liabilities	
US Dollar	100	80	108	91	
Hong Kong Dollar	-	19	-	19	

### Unit : Million Baht

### 22.5 Credit risk

Credit risk is the potential financial loss resulting from the failure of a customer or counterparty to settle its financial and contractual obligations to the Group as and when they fall due.

Management has a credit policy in place and the exposure to credit risk is monitored on an ongoing basis. Credit evaluations are performed on all customers requiring credit over a certain amount. At the report date there were no significant concentrations of credit risk. The maximum exposure to credit risk is represented by the carrying amount of each financial asset in the report.

### 22.6 Liquidity risk

Liquidity risk, or funding risk, is the risk that the Group will encounter difficulty in raising funds to meet commitments associated with financial instruments. Liquidity risk may result from an inability to sell financial assets quickly at close to its fair value.

The Group's financial assets comprise cash and cash equivalents, accounts receivable and inventories which are liquid and able to sell at close to this fair value when the Group wishes to raise fund.

### 22.7 Fair value

Since the majority of the Group's financial instruments are short-term. The Group expects that their fair values are not materially different from the amounts presented in the statements of financial position. Long-term loan from financial institution, which is bearing floating interest at market rates, the carrying value of such loan is equivalent to fair value. Except for long-term loans to a related party are measured at fair value level 3, which are calculated based on market return rate.

### 23. Commitments and contingent liabilities

As at December 31, 2017 :

23.1 The Company and a subsidiary had contingent liabilities from bank's issuance the letter of guarantee to Custom Department and Government agencies totaling Baht 13.47 million,

23.2 The Company and a subsidiary had commitment on letter of credit for purchasing goods from overseas totaling Baht 26.83 million,

23.3 The Company and two subsidiaries had contingent liabilities from bank's issuance of letter of guarantee to the Land Department to guarantee the construction and maintenance of utilities totaling Baht 41.94 million,

23.4 The Company and a subsidiary had commitments on the agreements of development and construction of real estate projects totaling Baht 36.71 million.

### 24. Reclassification of accounts

Certain accounts in the financial statements for the year 2016 have been reclassified to comply with the presentation of the 2017 financial statements. Significant reclassifications were as follows :

			Unit : Baht		
	Consolidated financial statements				
	Before	Reclassification	After		
	reclassification		reclassification		
Consolidated statements of financial position at					
December 31, 2016					
Trade and other current receivables	158,423,486.33	6,105,557.88	164,529,044.21		
Other current assets	8,460,921.47	(8,460,921.47)	-		
Other non - current assets	12,798,501.90	2,355,363.59	15,153,865.49		
Trade and other current payables	59,095,398.24	37,559,640.98	96,655,039.22		
Advances received under contract to buy and to sell	2,053,000.00	(2,053,000.00)	-		
Other current liabilities	35,506,640.98	(35,506,640.98)	-		

### Unit : Baht

	Separate financial statements		
	Before reclassification	Reclassification	After reclassification
Separate statements of financial position at			
December 31, 2016 Trade and other current receivables	106,005,169.56	4,180,577.04	110,185,746.60
Other current assets	5,405,438.96	(5,405,438.96)	-
Other non - current assets	5,505,925.37	1,224,861.92	6,730,787.29
Trade and other current payables	38,318,161.81	23,837,463.27	62,155,625.08
Advances received under contract to buy and to sell	1,848,000.00	(1,848,000.00)	-
Other current liabilities	21,989,463.27	(21,989,463.27)	-

### 25. Financial statements approval

Board of Directors of Castle Peak Holdings Public Company Limited has approved these financial statements on February 27, 2018

Head Office C.P.H. Tower, 899 Petchkasem Road, Bangkae Sub-district, Bangkae Bangkok 10160 THAILAND Tel : +662-4550300 (Auto) Fax : +662-4550356-8 Email : cph@castlepeak.co.th , Public Company Registration No. 0107537001056

สำนักงานใหญ่ 899 อาคาร ซี.พี.เอช. ทาวเวอร์ ถนนเพชรเกษม แขวงบางแค เขตบางแค กรุงเทพา 10160 โทร : +662-4550300 (อัตโนมัติ) แฟกซ : +662-4550356-8 อีเมล์ : cph@castlepeak.co.th